Journal of System	Journal of System	Online ISSN: 2538-1571
Management Nana	Management (JSM)	Print ISSN: 2322-2301
	V-1 7 N- 4 (20) 2021 1 22	Davaarah Davaar

Vol. 7, No. 4, (28) 2021, pp. 1-22

**Research Paper** 

## A Goal Programming Linear Model for Simultaneous Project Scheduling and Resource Leveling - a Huge Civil Project as a Case Study

## Yousef Rabbani<sup>1</sup>

Abstract	We have a huge civic project, includes several sub-projects, which are divided into activities. This project is a project to rehabilitate 550,000 hectares of agricultural land in the provinces of Khuzestan and Ilam. The project has been divided according to the plots of land. The Jehad in Tehran is managing the projects. They need project scheduling as well as resource levelling and "lot-sizing". Levelling and lot sizing are the most important issues in utilizing the limited resources. For determining the scope and the size of those sub-projects as well as their parallel activities, so far, many models have been proposed. However, the models are weak either in higher resource utilization or in solving numerically the problems. In this paper, our effort has been concentrated on developing scheduling, resource levelling, and lot sizing model, based on balancing utilization of resources, so that the real size civil project could be solved within an acceptable duration time. This paper proposes a goal programming linear model for simultaneous project scheduling and resource levelling. This model determines the best schedule of sub-activities (optimal "lot size" of
	· · ·
	numerically the problems. In this paper, our effort has been
	1 8 8,
	1 0 1
	each sub-activity) to reach the minimum amount of diversion of
	resources consumed from the number of resources available for the entire periods of the planning horizon. In fact, if the best "lot sizes"
	have been taken, then minimum fluctuation of the active resources is
	reached. The proposed model has been used to schedule a project with
	87 activities. This project has been scheduled and, accordingly, the
	optimal volume (the "lot size") of sub-activities have been determined
	for each activity at any period of time. In this way, only 4 resources

Received: 16/08/2021 Accepted: 25/11/2021

<sup>&</sup>lt;sup>1</sup> Department of Industrial Engineering, Faculty of Engineering, Semnan University, Semnan, Iran. rabbani@semnan.ac.ir

Journal of System Management (JSM) Vol. 7, No. 4, (28) 2021, pp. 1-22 Yousef Rabbani

A GOAL PROGRAMMING LINEAR MODEL FOR SIMULTANEOUS PROJECT

2

out of a total of 32 resources are in shortage. In contrast, the scheduling of this project, using the CPM, results in a shortage of 13 resources.

**Keywords** Scheduling, Resource Leveling, Lot Sizing, Goal Programming

### Introduction

We have a huge civic project that includes several sub-projects, each of which is divided into several activities. This project is a project to rehabilitate 550,000 hectares of agricultural land in the provinces of Khuzestan and Ilam, southwestern Iran. The Jihad Organization is officially responsible for its implementation. The people in charge have divided this project into several sub-projects according to the plots of land. The Jehad in Tehran is managing the projects. They need project scheduling as well as resource levelling and "lot sizing". Levelling and lot sizing are the most important issues in utilizing the limited resources. For example, too small lot sizes cause too many parallel activities and end up us with a crowded environment and shortage of resources. On the other hand, too large lot sizes could cause costs of idle resources, despite easier scheduling and no sign of crowded environment. For determining the scope and the size of those sub-projects as well as their parallel activities, so far, many models have been proposed. However, the models are weak either in higher resource utilization or in solving numerically the problems. For example, in the project approach, in order to overcome a resource shortage, it is necessary to attempt to change the planning of the activities by a trial-and-error method, which will not guarantee finding the optimal solution. But we need a model that guarantees an optimal solution. moreover, we need a proposal for using a linear model with no integer variables, the variables whose existence makes it difficult to solve the model or, even if the model size is big, they make it impossible. In this paper, our effort has been concentrated on developing a scheduling, resource levelling, and lot sizing model, based on balancing utilization of

3	Journal of System Management (JSM) Vol. 7, No. 4, (28) 2021, pp. 1-22	Yousef Rabbani
	A GOAL PROGRAMMING LINEAR MODEL FOR SIMULTAN	VEOUS PROJECT

resources, so that the real size civil project could be solved within an acceptable duration time. Generally five stages of activity should be planned and implemented in the rehabilitation plan for a few hectares of agricultural lands, namely: resource acquiring, land acquisition, land leveling, and canalization. Doing each of the activities needs time and resources. We suppose that those needs have already been determined. Moreover, we assume that the activities are splitable and we could break them down into sub-activities. These are the research limitations. Therefore, our job is to split and schedule the activities so that the available resource and their needs are balanced. Figure1 shows the initial Gantt chart.

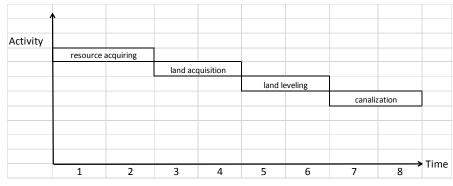


Figure1 The Initial Gantt Chart

In the figure1 the size of lots is considered equal to the whole activity. But the project's make-span is too long. Moreover, while an activity like "resource acquiring" is in progress, the resources of other activities are idle. If, the lot sizes become smaller, for instance if each lot becomes half of its initial size, then there will be parallel activities and the make-span will become half. Instead, the active resources will be doubled and, therefore more resource utilization will happen. The Gantt chart of this process is shown in figure2.

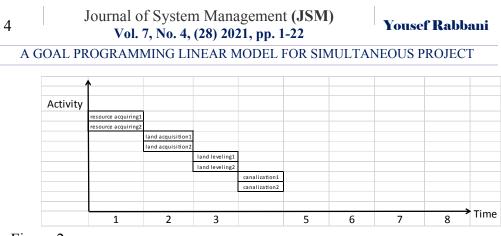


Figure 2 Gantt Chart with Half Size Lots

If there are different available number of resources, for instance, if there is a large number of resources available for the "land levelling" activity, but less resources are available for the "canalization" activity, the "lot size" for each activity should be commensurate with the resources at hand for the same activity. As a result, the problem can be defined in this way: What portion of each activity could be scheduled at any time (time period) in order to balance the number of resources required throughout the project period with the available resources? Moreover, if it is applicable, how many parallel sub-activities for each activity should be determined? The purpose of this article is to answer these questions. We introduce a new model that has the ability to allocate resources optimally by splitting down the activities and optimally scheduling them. This model can be solved with the simplex method, so it will be very efficient.

## Background

Production and project scheduling, including resource levelling and "lot sizing" problem, have a history of over 100 years. Bahl et al., (1987); Cfieline et al., (2008); Tomotani and Mesquita., (2018); Lin and Gen, 2018; Christoph and Grosse, (2021); Hartmann and Briskorn, (2021); Shadrack, (2021) have reviewed the literature. Borna et al., (2021) have conducted a Survey on Integration of Optimization and Project Management Tools for Sustainable Construction Scheduling as well.

## Journal of System Management (JSM) Vol. 7, No. 4, (28) 2021, pp. 1-22 A GOAL PROGRAMMING LINEAR MODEL FOR SIMULTANEOUS PROJECT

Critical path method (CPM) is commonly used in scheduling of construction projects (Kastor and Sirakoulis, 2009; Abbasi Iranagh and Sonmez, 2012; Fahmy et al., 2020). Moreover, Line Of Balance (LOB) has emerged as an alternative for scheduling repetitive projects (Ammar, 2020). Project scheduling and materials lot sizing decisions need to be concurrently (Almatroushi et al., 2020; Ammar, 2020; Eirgash, 2020; Ntardas, 2020). In some cases, resource levelling is needed for higher productivity rather than additional resources (Donner, 2012). Resource levelling problem (RLP) aims to obtain a feasible schedule to minimise the resource usage fluctuations during project execution (Kastor and Sirakoulis, 2009; Hongbo et al., 2018; He and Zhang, 2013; Hongbo et al., 2020; Rieck and Zimmermann, 2015; Mohibullah, 2021). Petersohn et al., (2013) presented a case study of resource leveling for a mass digitization project in an academic library. Details on the use of resource leveling through deconstructing activities, smoothing and alternative scheduling are described in relation to this project (Petersohn et al. 2013). Celkevicius and Russo, (2018) proposed a model and actions for resource levelling implementation. The study explains that the granularity of analysis of resource allocation increases by decomposition of the duration of each activity in fixed time segments. It is suggested to use the mathematical concept of the allocation factor (Celkevicius and Russo 2018). Hongbo et al. (2020) extend the uncertain RLP by simultaneously considering uncertainties in activity durations, activity overlaps and resource availabilities. They formulated the RLP as a Markov decision process model. An objective for RLP is called "alliance portfolio (AP)" which has a multidimensional nature (Bolivar et al., 2021). Construction scheduling, in practice, commonly relies on the usage of commercial project management tools (PMT) without specific optimization features (Borna et al., 2021). However, commercial scheduling software has very limited capabilities for solving the resource levelling problem (Abbasi Iranagh and Sonmez, 2012). To obtain optimal schedules, planners often need to develop separate optimization models with special tools, which, however,

## Yousef Rabbani

#### A GOAL PROGRAMMING LINEAR MODEL FOR SIMULTANEOUS PROJECT

demand further processing and editing of optimization results by PMT into forms expected for project management (Borna et al., 2021). Recently, meta-heuristic algorithms have made remarkable progress in solving types of complex and NP-hard problems. One of the nature-inspired metaheuristic algorithms is symbiotic organisms search (SOS), which has been able to solve the majority of engineering issues to date (Gharehchopogh et al. 2020). SOS algorithm has been proposed to create an optimization model for construction of project resource levelling (Gharehchopogh et al. 2020). Gharehchopogh et al., (2020) introduced SOS as the best to date. Genetic algorithm (GA) is the other meta-heuristic method that has been adapted for solving the RLP (Li et al., 2002; Abbasi Iranagh and Sonmez, 2012; Hongbo et al., 2018; Mohibullah, 2021). Experiments indicate that GA enhanced resource levelling method performs better than the traditional methods in MS Project (Li et al., 2002). It is able to obtain near optimal solutions with less than 2% optimality gap for small instances in fractions of a second. It outperforms or is competitive with the state-ofthe-art algorithms for large benchmark instances with size up to 1000 activities (Hongbo et al., 2018). Fuzzy-Logic based Resource Levelling Optimization tool has been suggested by some authors (Iyer et al., 2015; Abdel-Basset and Atef, 2020). Fuzzy resource leveling models assume only truth-membership functions to deal uncertainties conditions surrounded by the projects and their activities duration (Abdel-Basset and Atef, 2020). A study applies a nature-inspired intelligent algorithm, i.e. Sonar Inspired Optimization (SIO), to face the RLP of a real-world project (Ntardas, 2020). The specific application domain is a NP-hard optimization problem. A hybrid scheme of this algorithm with Simulated Annealing (SIO-SA) is used to improve the performance of SIO. Comparative results show that both approaches (SIO and SIO-SA) perform almost equally well (Ntardas, 2020). Almatroushi et al., (2020) proposed A hybrid metaheuristic procedure. They suggest that for real life projects with complex network topology, practitioners are advised to make use of the developed metaheuristic procedure due to its superior time efficiency

7

## Yousef Rabbani

#### A GOAL PROGRAMMING LINEAR MODEL FOR SIMULTANEOUS PROJECT

as compared to exact solution methods (Almatroushi et al., 2020). Three global meta-heuristic methods; Simulated Annealing, Tabu Search and a Perturbation algorithm have been presented (Mushi, 1997). Also, these algorithms are feasible and good approaches to the RLP, the perturbation algorithm was found to perform better than the rest (Mushi, 1997). Heuristic methods and optimization techniques have been traditionally used to solve RLP (Mushi,1997; Ammar, 2020). Although heuristic methods can handle large-size projects, they do not guarantee optimal solutions (Ammar, 2020). A straightforward scheduling technique called resource histogram is utilized to allocate and level the available resources (Eirgash, 2020). He and Zhang, (2013) proposed a dynamic priority rulebased forward-backward heuristic algorithm (FBHA) that optimizes resource allocation by shifting non-critical activities within their forward free float (FFF), forward total float (FTF) and backward free float (BFF), successively (He and Zhang, 2013). Zohrehvandi et al., (2020) introduced a project buffer and resource management (PBRM) model for RLP. Exact methods for the resource levelling problem by many authors. For example, exact solutions were obtained for the sample problems using linear-integer programming technique (Abbasi Iranagh and Sonmez, 2012). Ammar (2020) modeled the resource levelling and allocation problems under LOB scheme as an optimization problem that guarantees optimal solutions (Ammar, 2020). Resource continuity and logical dependency between activities are maintained where constant activity progress rate is assumed (Ammar, 2020). In order to solve medium-scale instances of the problem, an enumeration scheme that uses problem structures was presented and, a mixed-integer (linear) programming models was introduced, and resource leveling instances were solved using CPLEX 12 (Rieck and Zimmermann, 2015). Gather et al., (2011) presented a project scheduling problem subject to general temporal constraints where the utilization of a set of renewable resources has to be smoothed over time. For solving the NP-hard optimization problem, they point out some important structural properties and introduced an enumeration scheme. Combining this enumeration

## Yousef Rabbani

### A GOAL PROGRAMMING LINEAR MODEL FOR SIMULTANEOUS PROJECT

scheme with some branch-and-bound techniques, they proposed an appropriate solution procedure for the project scheduling problem at hand. (Gather et al. 2011). A mixed integer linear programming model was devised, which utilizes the splitting of noncritical activities as a mean toward leveling the renewable resources (Almatroushi et al., 2020). The developed model minimizes renewable resources leveling costs along with consumable resources related costs, and it is solved using IBM ILOG CPLEX optimization package. Objective of the RLP is to minimise the maximum resource peaks by moving jobs within their slack times. RLP is an NP-Hard combinatorial optimization problem and therefore, no optimal algorithm is known (Mushi, 1997). Mushi, (1997) developed four Mixed Integer Programming (MIP) formulations for the RLP. Kong and Dong, (2021) introduced a new practical scheduling problem called the resourceconstrained project scheduling problem under multiple time constraints, which involves a duration constraint of activity, temporal constraint, and resource calendar constraint. They developed a constraint programming optimization model for the new problem and used the IBM ILOG CPLEX-CP version 12.9.0 optimizer to solve it. Computational experiments were carried out to show that the CP optimizer is fast and provides a nearoptimum solution to the new problem for projects with hundreds of activities within minutes compared to other metaheuristic methods (Kong and Dong, 2021). A Dynamic Scheduling (DS) model has been proposed that utilizes multi-objective optimization of cost, time, resources and cash flow, throughout project construction (Fahmy et al., 2020). Dynamic planning and scheduling forms a widely adopted smart strategy for solving real-world problems in diverse business systems (Okechukwu et al. 2021). Hafeez and Aburawi, (2013) described how system dynamics modeling allows management to plan to hire and develop right level of resources to meet desired service level targets (Hafeez and Aburawi 2013). Hongbo et al., (2020) developed a hybrid open-closed-loop approximate dynamic programming algorithm (HOC-ADP) to solve the RLP. Moreover, they developed a simulation algorithm to evaluate the resource levelling

## Journal of System Management (JSM) Vol. 7, No. 4, (28) 2021, pp. 1-22 A GOAL PROGRAMMING LINEAR MODEL FOR SIMULTANEOUS PROJECT

performance of the HOC-ADP. The comparison experimental results indicated that the HOC-ADP outperforms the state-of-the-art metaheuristics (Hongbo et al., 2020). Sameh, (2018) proposed a Non-Linear Integer Programming (NLIP) model that solves the resource leveling problem while reducing the negative effect of the total float loss on risk. The proposed model was implemented using "What's Best solver" for Excel. The results confirmed that resource leveling reduces the available float of non-critical activities; decreases schedule flexibility and reduces the probability of project completion. In conclusion, project scheduling, materials lot sizing, and resource levelling decisions need to be concurrently to minimise the resource usage fluctuations during project execution. To obtain optimal schedules, we need to develop an optimization model. The models in this area are NP-hard and could not be solved easily within time and using exact methods. So, linear and nonlinear models, as well as exact, heuristic, meta-heuristic, and other algorithms to solve them, are being developed at the time. As a result, there is still room for introducing new models in this area, which improve the project scheduling and resource levelling. Developing a new model, is the aim of this paper. A model that does not need too much optimization efforts. A model that easily could be solved. A model with no need to heuristic or meta-heuristic methods. A model that has the ability to allocate resources optimally by splitting down the activities and optimally scheduling them. A model that can be solved efficiently.

## **The Proposed Model**

This paper proposes a goal programming linear model for simultaneous project scheduling, and resource levelling. This model determines the best schedule of sub-activities (the volume of optimal "lot size" of each sub-activity in different time periods) to reach the minimum amount of diversion of resources consumed from the number of resources available for the entire periods of the planning horizon. In fact, if the best "lot sizes" have been taken, then minimum fluctuation of the active

## 10Journal of System Management (JSM)<br/>Vol. 7, No. 4, (28) 2021, pp. 1-22Yousef RabbaniA GOAL PROGRAMMING LINEAR MODEL FOR SIMULTANEOUS PROJECT

resources is reached. To develop the model, it is assumed that each activity has its own duration but it can be spitted down into several sub-activities. However, this activity splitting must be in line with its prerequisites. In each period, parts of all activities can be performed that either do not have prerequisites or their prerequisites have already been done. This is a partially activity allocation. So, the decision variable is either a partial activity allocation or a partial reserve allocation for being done in the next period. The objective function is to minimize the weighted amount of positive and negative deviations from the number of resources used with the number of resources in the hands of each period. This function is applied to reduce excessive fluctuations in the resource usage. The model has been denoted here:

Decision variables

Definition	Variable
The partial amount of activity i which is scheduled in the period t	X(i, 0, t)
The partial amount of activity i which is continued for processing in the period t	X(i , 1 , t)
The amount of activity i which has been done and is passed on to be continued for processing in the period t	I(i , 0 , t)
Positive deviation from the number of source k required with the number of source k available for period t (The shortage of source k during the period t)	YP(k,t)
negative deviation from the number of source k required with the number of source k available for period t (The idleness of source k during the period t)	YN(k,t)

• 1	The parameters							
Notation	Parameter definition	Notation	Parameter definition					
Ι	Total number of activities	t( i)	Duration of the activity i					
К	Total number of resources	NORM(k)	Number of available					
K		NOKIVI(K)	resources (any time)					
Т	Total number of periods	N(k)	The importance of resource k					
$\varphi(i)$	Set of all activities which are	M(i,k)	Number of resource k which					
$\varphi(t)$	predecessor for i	IVI(I,K)	is used in activity i					

• The model:

11	Journal of System Managemer Vol. 7, No. 4, (28) 2021, pp.	- X / X / X /	usef <b>Ra</b> bbani
A (	GOAL PROGRAMMING LINEAR MODEL	FOR SIMULTANEOU	US PROJECT
MI	N Z= $\sum_{t=1}^{T}$ $\sum_{k=1}^{K}$ N(k)×[YP(k,t)+YN(k,t)]		(1)
, 0	X (i, 0, t) + I(i, 0, t) = X (i, 1, t) + I(i, 0, t)	∀i,t	(2)
	I(i, 0, 1) = 0	∀i	(3)
	X (i, 0, t) $\leq 1/t(i)$	∀i,t	(4)
	$\sum_{t=2}^{k} X(i, 0, t) \le \sum_{t=1}^{k-1} X(j, 0, t)$	$\forall i, j   j \in \{\varphi(i)\}\$ , k=2,3,,T-1	(5)
	$\sum_{t=1}^{T} X(i, 0, t) = 1$	∀i	(6)
NO	$\sum_{i=1}^{I} X(i, 0, t) \times M(i, k) \times t(i) -$ RM(k)=YP(k,t)-YN(k,t)	$\forall k, t$	(7)

## Definition of the model's constraints

Constraint (1): is the objective function. The objective function is to minimize the weighted amount of positive and negative deviations from the number of resources used with the number of resources in the hands of each period. This function is applied to reduce excessive fluctuations in the resource usage.

Constraint (2): determines the flow balance between two successive periods. This equation balances the volume of the activity i planned for this period with the amount reserved for the next period.

Constraint (3): determines that zero amount of activity i has been done before starting the project.

Constraint (4): restricts the amount of scheduled activity i at each period to proportion to the number of its period.

Constraint (5): determines the predecessors for each activity in each period. This constraint ensures that all the prerequisites for the part of activity i that is to be scheduled in period t are planned in previous periods.

Constraint (6): determines that summation of partial activities (the lots) should be equal to the total activity.

12	Journal of System Management (JSM) Vol. 7, No. 4, (28) 2021, pp. 1-22	Yousef Rabbani
A G	OAL PROGRAMMING LINEAR MODEL FOR SIMULTAN	NEOUS PROJECT

Constraint (7): determines the fluctuations in the resource usage, the number of source k required with the number of source k available (NORM) for period t.

## **Case Study**

To illustrate the effectiveness of this modeling technique, the real project of Jehad, the rehabilitation plan for 550,000 hectares, is considered. The WBS (work breakdown structure) of the project is given in Figure 3. Which must be scheduled within a year.

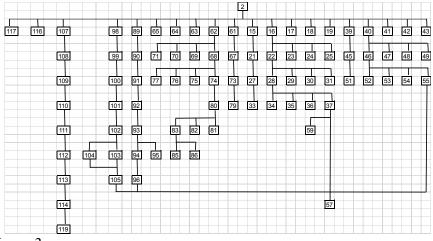


Figure 3 The Product Assembly Process Chart

In figure 1, the numbers represent the activities and the lines represent the pre-requisites. The resources required for activities and the time required to complete the total volume of each activity are given in Table 1.

## Yousef Rabbani

## A GOAL PROGRAMMING LINEAR MODEL FOR SIMULTANEOUS PROJECT

## Table 1.

<i>List of the</i>	Proiect's	Activities	with their	Time and	Resources

2	1	2	-			Resource number Tin														Time													
2	_	2	3	4	5 (	6 7	7	8	9	10	11	12	13	14						20	21	22	23	24	25	26	27	28	29	30	31	32	(M)
1 Г		_	-	-	-			-	-																								1.00
15			T	Ť			T	T						1							1		_		_	_				1			1.00
16			T			1	1													2													2.00
17							Τ	1	1											3							1		1				2.00
18					1															1													2.00
	1			1															1	2			1										1.00
21														1							1									1			1.00
22	_		_	_	_	1	1	_	_											2													1.00
23	_	_	_	_	_	-	_	1	1		_				_				_	3							1		1				1.00
24	_	_	_		1	-	+	_	_						_					1			_										1.00
	1	_	-	1	_	-	+	_	_		_		_		_				1	2			1										1.00
27	_	_	_	_	-			_	_		_	_	_	1	_			_	-	•	1									1			1.00
28 29	_	+	+	+	-	1	1	1	1		-	-	-	-	-					2							1		1				2.00
30	-	-	+	-	1	+	+	1	1		-	-	-	-	-		-	-	-	1							1		1				2.00
	1	-	+	1	1	+	+	+	-		-	-	-	-	-		-	-	1	2			1									-	1.00
33	-	-	+	1	-	+	+	+	-		-	-	-	1	-		-	-	- 1	2	1		1							1		-	1.00
34	-	-	+	+	-	1	1	+	-		-	-	-	1	-				-	2	1									1		-	2.00
35	-	-	+	+	-	1		1	1		-	-		-	-				-	3							1		1				2.00
36	-	-	+	-	1	+	+	-	-		-									1							-		-				2.00
	1	-	+	1	-	+	t	+											1	2		-	1				-				-		1.00
39	-		1	-		t	t							1		-			-	-	1	_	_				-			1	-		1.00
40			T			1	1													2													2.00
41							T	1	1											3							1		1				2.00
42					1		Т													1													2.00
	1		Т	1		Т													1	2			1										1.00
45														1							1									1			1.00
46						1	1													2													2.00
47								1	1											3							1		1				2.00
48	_		_		1	_	_	_	_											1													2.00
	1		4	1	_	_	_	_	_					_					1	2	_		1										1.00
51	_		_		_			_	_			-	-	1						-	1									1			1.00
52	_	$\rightarrow$	+	_	-	1	1				-	-	-	-						2							-		-				2.00
53	_	$\rightarrow$	+	+	4	+	+	1	1		-	-	-	-						3							1		1				2.00
54	1	$\rightarrow$	+	1	1	+	+	+	+			-	-	-					1	1			1										2.00
55 57	1	+	+	1	+	+	+	+	-	1	-	-	-	-	-				1	2			1										1.00
57	-	+	+	+	1	+	+	+	+	1	-	-	-	-	-				-	4						1							2.00
58 61	-	-	+	+	T	+	+	+	+		-	-	-	1	-				-	1	1					1				1			1.00
62	-	+	+	+	+	1	1	+	+	_	-	-	-	1	-				-	2	1									T			2.00
63	-	+	+	+	+	+		1	1		-	-	-	-	-				-	2							1		1				2.00
64		+	+	+	1	+	+	-	-	_	-				-	-			-	1	-		-		-	-	- 1		-				2.00
	1	+	+	1	-	+	+	+	+	_	-	-		-	-	-			1	2	-		1		-	-							1.00
67	-	+	+	+	+	+	+	+	+		-			1	-	-			-	-	1		- 1		-	-				1			1.00

Yousef Rabbani

## A GOAL PROGRAMMING LINEAR MODEL FOR SIMULTANEOUS PROJECT

## Table 1. continued

14

## List of the Project's Activities with their Time and Resources

Activity	L		_										_				ourc			_													Time
number	1	2	3	4	5	6	7	8	9	10	11	12	13	14	15	16	17	18	19	20	21	22	23	24	25	26	27	28	29	30	31	32	(M
68							1													2													1.0
69								1	1											3							1		1				1.0
70					1															1													1.0
71	1			1															1	2			1										1.0
73														1							1									1			1.0
74							1													2													2.0
75								1	1											3							1		1				2.0
76					1															1													2.0
77	1			1															1	2			1										2.0
79														1							1							_		1			1.0
80							1													2													2.0
81	1					Ē	Ē	-	1											3							1		1				2.0
82	1				1			1												1									_				2.0
83	1			1	Ē														1	2			1										1.0
85	Ĺ							1		1								-	-	4			-					-					1.0
86					1			-		-										1	-					1		-					1.0
89	1				-		1	-			-							-		2	-		-			-		-					1.0
90	1		$\square$	1		1	1	-			-							-		2			1					-					1.0
91	-			1	-			-					-					-	1	3			-					-		-			1.0
92	_			-	-	-	-	-			-		-		-			-	1	3			-	-		-		-					1.0
93				-	-	1		-			-		-		-					5				-			-						1.0
94	-			-	-	1		-			1	1	1					-		2			-					-		-			2.00
94 95	1		-	-	-	-	-	-	-		- 1	1	- 1		-					2		_						-					1.00
96	-		-	-	-	-	-	-			-		-		-					3				-			-						1.0
98				-	-	-	1	-			-		-		-	-				2													1.0
98	1	-	-	1	-	-	1	-	-		-		-		-	-				2			1										
100	1		-	1	-	-	-	-			-		-		-				1	2			1										1.00
	_	-		1	-	-	-	-			-		-		-	-			1					_		_	_						1.00
101		-		-	-	2	-	-	_		-		-		-	-				3 5				_			_						1.0
102	-	-		-	-	2	-	-							-	-																	1.0
103		-		-	-	-	-	-			1	1	1		-	-	_			2						_							2.0
104	1	-	$\vdash$	-	-	-	-	-					-		-	-				2													1.0
105	-	-	$\square$		-	-	-	-					-		-	-				3													1.0
107		-			-	-	1	-					-		-	-				2			-										1.0
108	1	-		1	-	-	-	-					-		-	-		<u> </u>		2			1					<u> </u>					1.0
109	-	-		1	L	-	-	_					_		_	-			1	3													1.0
110	-	_			L	-	_	_					_		_	-				3													1.0
111		_				1	_	_								_				5													1.0
112		_			_	_	_				1	1	1			_				2													2.0
113	1				_															2													1.0
114					_															3													1.0
116		1																1				2			1								3.0
117		1																1				2			1								3.0
119							1													5													1.0

# Journal of System Management (JSM)<br/>Vol. 7, No. 4, (28) 2021, pp. 1-22Yousef RabbaniA GOAL PROGRAMMING LINEAR MODEL FOR SIMULTANEOUS PROJECT

The proposed model was used to determine the "lot sizes" during a year (12 months). The model reached to the optimal solution in one minute and fifty seconds with an ordinary linear problem solver software on a Core-i3 CPU 2.4 GHz computer. The number of restrictions and variables is about five thousand each. The total number of shortage (shortage - month) of all sources is 127 over the entire period of time and the resource number 5, 11, 12, and 20 are faced with shortage. However, if we used MS-Project to schedule this project, its critical path was one year, and thirteen sources have been faced with a shortage. The optimal solution of this model is given in Table 2.

#### Table 2

Vol	ume per	rcentage	e of do	oing ea	ach ac	tivity i	in plar	ning l	norizo	n perio	ods	
X12	X11	X10	X9	X8	X7	X6	X5	X4	X3	X2	X1	Activity
1.0	0.0	0.0	0.0	0.0	0.0	0.0	0.0	0.0	0.0	0.0	0.0	2
0.0	0.3	0.3	0.3	0.0	0.0	0.0	0.0	0.0	0.0	0.0	0.0	15
0.0	0.3	0.3	0.3	0.0	0.0	0.0	0.0	0.0	0.0	0.0	0.0	16
0.0	0.3	0.3	0.3	0.0	0.0	0.0	0.0	0.0	0.0	0.0	0.0	17
0.0	0.3	0.3	0.3	0.0	0.0	0.0	0.0	0.0	0.0	0.0	0.0	18
0.0	0.3	0.3	0.3	0.0	0.0	0.0	0.0	0.0	0.0	0.0	0.0	19
0.0	0.0	0.3	0.0	0.0	0.0	0.0	0.7	0.0	0.0	0.0	0.0	21
0.0	0.0	0.0	0.0	0.3	0.0	0.5	0.0	0.2	0.0	0.0	0.0	22
0.0	0.0	0.0	0.0	0.3	0.0	0.5	0.0	0.2	0.0	0.0	0.0	23
0.0	0.0	0.0	0.0	0.3	0.0	0.5	0.0	0.2	0.0	0.0	0.0	24
0.0	0.0	0.0	0.0	0.3	0.0	0.5	0.0	0.2	0.0	0.0	0.0	25
0.0	0.0	0.0	0.0	0.0	0.0	0.3	0.0	0.7	0.0	0.0	0.0	27
0.0	0.0	0.0	0.0	0.0	0.3	0.0	0.4	0.1	0.2	0.0	0.0	28
0.0	0.0	0.0	0.0	0.0	0.3	0.0	0.4	0.1	0.2	0.0	0.0	29
0.0	0.0	0.0	0.0	0.0	0.3	0.0	0.4	0.1	0.2	0.0	0.0	30
0.0	0.0	0.0	0.0	0.0	0.3	0.0	0.4	0.1	0.2	0.0	0.0	31
0.0	0.0	0.0	0.0	0.0	0.0	0.0	0.3	0.0	0.0	0.7	0.0	33
0.0	0.0	0.0	0.0	0.0	0.0	0.3	0.0	0.0	0.5	0.2	0.0	34
0.0	0.0	0.0	0.0	0.0	0.0	0.3	0.0	0.0	0.5	0.2	0.0	35
0.0	0.0	0.0	0.0	0.0	0.0	0.3	0.0	0.0	0.5	0.2	0.0	36

*The Optimal Solution (the Activity Lot Sizes for Each Activity within 12 Months)* 

1	16Journal of System Management (JSM) Vol. 7, No. 4, (28) 2021, pp. 1-22Yousef Rabbani													
	A GO	AL PR	OGRAI	MMIN	IG LIN	VEAR	MOD	EL FO	OR SI	MULT	<b>FANE</b>	OUS I	PROJECT	
	¥7.1			( 1.	•	. 1						. 1.		
	X12	ume per	X10	x9	X8		<b>X6</b>	n plar X5	11111111111111111111111111111111111111	1011Z01 X3			A - 1 • - • 1	
		X11			-	X7					X2	X1	Activity	
	0.0	0.0	0.0	0.0	0.0	0.0	0.3	0.0	0.0	0.5	0.2	0.0	37	
	0.0	0.3	0.3	0.3	0.0	0.0	0.0	0.0	0.0	0.0	0.0	0.0	39	
	0.0	0.3	0.3	0.3	0.0	0.0	0.0	0.0	0.0	0.0	0.0	0.0	40	
	0.0	0.3	0.3	0.3	0.0	0.0	0.0	0.0	0.0	0.0	0.0	0.0	41	
	0.0	0.3	0.3	0.3	0.0	0.0	0.0	0.0	0.0	0.0	0.0	0.0	42	
	0.0	0.3	0.3	0.3	0.0	0.0	0.0	0.0	0.0	0.0	0.0	0.0	43	
	0.0	0.0	0.0	0.0	0.0	0.0	0.0	0.0	1.0	0.0	0.0	0.0	45	
	0.0	0.0	0.0	0.0	0.5	0.2	0.0	0.0	0.0	0.3	0.0	0.0	46	
	0.0	0.0	0.0	0.0	0.5	0.2	0.0	0.0	0.0	0.3	0.0	0.0	47	
	0.0	0.0	0.0	0.0	0.5	0.2	0.0	0.0	0.0	0.3	0.0	0.0	48	
	0.0	0.0	0.0	0.0	0.5	0.2	0.0	0.0	0.0	0.3	0.0	0.0	49	
	0.0	0.0	0.0	0.0	0.0	0.0	0.0	0.0	0.0	0.0	0.0	1.0	51	
	0.0	0.0	0.0	0.0	0.0	0.0	0.1	0.1	0.5	0.0	0.3	0.0	52	
	0.0	0.0	0.0	0.0	0.0	0.0	0.1	0.1	0.5	0.0	0.3	0.0	53	
	0.0	0.0	0.0	0.0	0.0	0.0	0.1	0.1	0.5	0.0	0.3	0.0	54	
	0.0	0.0	0.0	0.0	0.0	0.0	0.1	0.1	0.5	0.0	0.3	0.0	55	
	0.0	0.0	0.0	0.0	0.0	0.0	0.0	0.0	0.0	0.3	0.2	0.5	57	
	0.0	0.0	0.0	0.0	0.0	0.0	0.0	0.0	0.0	0.3	0.2	0.5	58	
	0.0	0.3	0.3	0.3	0.0	0.0	0.0	0.0	0.0	0.0	0.0	0.0	61	
	0.0	0.3	0.3	0.3	0.0	0.0	0.0	0.0	0.0	0.0	0.0	0.0	62	
	0.0	0.3	0.3	0.3	0.0	0.0	0.0	0.0	0.0	0.0	0.0	0.0	63	
	0.0	0.3	0.3	0.3	0.0	0.0	0.0	0.0	0.0	0.0	0.0	0.0	64	

Journal of System Management (JSM)

## Table 2. continued

The Optimal Solution (the Activity lot Sizes for Each Activity Within 12 Months)

For example, the total volume of the activity 2 is scheduled in the month 12 (no split), while the activity 21 is divided into two portions, the first portion consists of 70% in the month 5 and the second portion is planned to be 30% in the month 10 (splitting this activity into 2 sub-activities).

## Journal of System Management (JSM)<br/>Vol. 7, No. 4, (28) 2021, pp. 1-22Yousef RabbaniA GOAL PROGRAMMING LINEAR MODEL FOR SIMULTANEOUS PROJECT

## **Conclusion and Suggestion**

This paper proposed and examined a goal programming model, without using integer variables, for scheduling and resource levelling. The model is usable whenever a project is to be planned or scheduled. Using this model, the activities of the project are broken down into sub activities, each of which, determining an optimal size of an activity (optimal lot size). The model determines optimum number and size of sub activities (lot sizes), based on activity splitting and resource leveling. This model is quickly solvable, using the Simplex method. Moreover, it could determine the optimum schedule and lot sizes in case the planning horizon is being extended or compacted. A real case with 87 activities and their WBS, has been solved on a Core-i3 CPU 2.4 GHz computer in less than 2 minutes. This is showing the power of the model. This project has been scheduled and, accordingly, the optimal volume (the "lot size") of sub-activities have been determined for each activity at any period of time. The planning horizon is one year, and monthly periods have been considered. In this way, only 4 resources out of a total of 32 resources are in shortage. In contrast, the scheduling of this project, using the CPM and project length of one year, results in a shortage of 13 resources. So, this model could reduce the resource shortage from 40% into 12.5% which is a huge improvement. In addition, in the project approach, in order to overcome a resource shortage, it is necessary to attempt to change the planning of the activities by a trial-and-error method, which will not guarantee finding the optimal solution. But the proposed model guarantees an optimal solution. However, this is a preliminary proposal for using a linear model with no integer variables, the variables whose existence makes it difficult to solve the model or, even if the model size is big, they make it impossible. But as the number of time periods increases, the dimensions of the problem are increased and the problem is going to solve at longer time. For example, the problem of this study has been solved for the number of periods 19 and 24 per year, and the information is given in Table 3.

## Journal of System Management (JSM) Vol. 7, No. 4, (28) 2021, pp. 1-22 Yousef Rabbani

A GOAL PROGRAMMING LINEAR MODEL FOR SIMULTANEOUS PROJECT

## Table 3

18

number of periods annually	period's length (days)	number of variables	number of constraints	Solving time (min)	number of Shortage- month	resources with shortage
12	30	5000	4500	2	127	5,11,12,20
19	20	8500	7700	4	106	20
24	15	10100	9300	6	77.5	20

Problem Solving Information for Different Time Periods

In addition, the proposed model also has the ability to be improved. Because only the restriction number 5 increases the number of model constraints by increasing the number of time periods, this model can be improved by limiting the number of time periods, by increasing the length of the time period. But, further improvement of the model has been left for research in the future.

#### Acknowledgements

Thanks to the Nasr Jihad Institute of Tehran for providing the data of this study.

## Resources

- Abbasi Iranagh M, R Sonmez (2012), A genetic algorithm for resource leveling of construction projects, Management, 0,0.
- Abdel-Basset, M., Ali, M. & Atef, A. Resource levelling problem in construction projects under neutrosophic environment. J Supercomputer 76, 964–988 (2020), https://doi.org/10.1007/s11227-019-03055-6
- Alabdulkarim Abdullah A., Peter D. Ball and Ashutosh Tiwari (2014), Influence of resources on maintenance operations with different asset monitoring levels: A simulation approach, Business Process Management Journal, vol. 20 no. 2, DOI: https://doi.org/10.1108/BPMJ-12-2012-0135
- Albrecht Simon L. , (2012), The influence of job, team and organizational level resources on employee well being, engagement, commitment and extra role performance: Test of a model, International Journal of Manpower, vol. 33 no. 7, DOI: https://doi.org/10.1108/01437721211268357

19

#### A GOAL PROGRAMMING LINEAR MODEL FOR SIMULTANEOUS PROJECT

Ammar Mohammad A. (2020), Resource optimization in line of balance scheduling, Construction Management and Economics, 38:8, 715-725, DOI: 10.1080/01446193.2019.1606924

- Bahl HC, Ritzman LP, Gupta JND. (1987), Determining lot sizes and resource requirements: a review. Operations Research 1987; 35: 329-45.
- Banihashemi Sayyid Ali and Mohammad Khalilzadeh (2020), Engineering, Construction and Architectural Management, vol. 28 no. 7, DOI: https://doi.org/10.1108/ECAM-05-2020-0350
- Banihashemi, S.A. and Khalilzadeh, M. (2021), Time-cost-qualityenvironmental impact trade-off resource-constrained project scheduling problem with DEA approach, Engineering, Construction and Architectural Management, Vol. 28 No. 7, pp. 1979-2004. https://doi.org/10.1108/ECAM-05-2020-0350
- Bolivar Luis Miguel, Ignacio Castro-Abancéns, Cristóbal Casanueva and Angeles Gallego (2021), Network resource mobilisation limitations and the alliance portfolio network, Baltic Journal of Management, vol. 16 no. 3, DOI: https://doi.org/10.1108/BJM-06-2020-0206
- Borna Dasović, Mario Galić, Uroš Klanšek, (2021), A Survey on Integration of Optimization and Project Management Tools for Sustainable Construction Scheduling, Sustainability 2020, 12(8), 3405; https://doi.org/10.3390/su12083405.
- Celkevicius Roberto and Rosaria F.S.M. Russo (2018), An integrated model for allocation and leveling of human resources in IT projects, International Journal of Managing Projects in Business, vol. 11 no. 2, DOI: https://doi.org/10.1108/IJMPB-09-2016-0074
- Cfieline Gicquel, Michel Minoux, Yves Dallery. (2008), Capacitated Lot Sizing models: a literature review. 2008. hal.archives-ouvertes.fr , <Hal-00255830>.
- Christoph H. Glock, Eric H. Grosse, (2021), The impact of controllable production rates on the performance of inventory systems: A systematic review of the literature, European Journal of Operational Research, Volume 288, Issue 3, 2021, Pages 703-720, ISSN 0377-2217, https://doi.org/10.1016/j.ejor.2020.05.033.
- Donner Christopher M., (2012), Can Additional Resources Lead to Higher Levels of Productivity (Arrests) in Police Agencies? Policing: An International Journal of Police Strategies & Management, vol. 35 no. 2, DOI: https://doi.org/10.1108/pijpsm.2012.18135baa.007
- Eirgash Mohammad Azim (2020), Resource Allocation and Leveling in Construction Management Projects with Resource Histogram, American Journal of Engineering and Technology Management 2020; 5(6): 91-95

#### A GOAL PROGRAMMING LINEAR MODEL FOR SIMULTANEOUS PROJECT

Fahmy Amer, Tarek Hassan, Hesham Bassioni and Ronald McCaffer (2020), Dynamic scheduling model for the construction industry, Built Environment Project and Asset Management, vol. 10 no. 3,

- Feng Kong, Dong Dou (2021), Resource-Constrained Project Scheduling Problem under Multiple Time Constraints, Journal of Construction Engineering and Management, Volume 147, Issue 2.
- Gather, T., Zimmermann, J. & Bartels, JH. (2011), Exact methods for the resource levelling problem. J Sched 14, 557–569, https://doi.org/10.1007/s10951-010-0207-8
- Gharehchopogh, F.S., Shayanfar, H. & Gholizadeh, H. (2020), A comprehensive survey on symbiotic organisms search algorithms. Artif Intell Rev 53, 2265–2312, https://doi.org/10.1007/s10462-019-09733-4
- Hafeez Khalid and Izidean Aburawi (2013), Planning human resource requirements to meet target customer service levels, International Journal of Quality and Service Sciences, vol. 5 no. 2, DOI: https://doi.org/10.1108/IJQSS-04-2013-0020
- Hartmann Sönke, Dirk Briskorn, (2021), An updated survey of variants and extensions of the resource-constrained project scheduling problem, European Journal of Operational Research, 2021, ISSN 0377-2217, https://doi.org/10.1016/j.ejor.2021.05.004.
- He Lihua & Lianying Zhang (2013), Dynamic priority rule-based forwardbackward heuristic algorithm for resource levelling problem in construction project, Journal of the Operational Research Society, 64:8, 1106-1117, DOI: 10.1057/jors.2013.33
- Hessa Almatroushi, Moncer Hariga, Rami As'ad and AbdulRahman Al-Bar (2020), The multi resource leveling and materials procurement problem: an integrated approach, Engineering, Construction and Architectural Management, vol. 27 no. 9, DOI: https://doi.org/10.1108/ECAM-10-2019-0563
- Hongbo Li, Li Xiong, Yinbin Liu & Haitao Li (2018), An effective genetic algorithm for the resource levelling problem with generalised precedence relations, International Journal of Production Research, 56:5, 2054-2075, DOI: 10.1080/00207543.2017.1355120
- Hongbo Li, Xianchao Zhang, Jinshuai Sun & Xuebing Dong (2020), Dynamic resource levelling in projects under uncertainty, International Journal of Production Research, DOI: 10.1080/00207543.2020.1788737
- Iyer Parth , Yuxin Liu Farnaz Sadeghpour Robert W.Brennan, (2015), A Fuzzy-Logic based Resource Levelling Optimisation Tool, IFAC-Papers On Line, Volume 48, Issue 3, 2015, Pages 1942-1947.
- Kastor A, K. Sirakoulis, (2009), The effectiveness of resource levelling tools for Resource Constraint Project Scheduling Problem, International Journal of

#### A GOAL PROGRAMMING LINEAR MODEL FOR SIMULTANEOUS PROJECT

Project Management, Volume 27, Issue 5 ,2009, Pages 493-500, ISSN 0263-7863, https://doi.org/10.1016/j.ijproman.2008.08.006.

- Khalilzadeh, M. (2021), "Resource levelling in projects considering different activity execution modes and splitting", Journal of Engineering, Design and Technology, Vol. ahead-of-print No. ahead-of-print. https://doi.org/10.1108/JEDT-11-2020-0463
- Li Heng , Zhen Chen, Conrad T.C. Wong and Peter E.D. Love (2002), A quantitative approach to construction pollution control based on resource levelling, Construction Innovation, vol. 2 no. 2, DOI: https://doi.org/10.1108/14714170210814694
- Lin Lin, Mitsuo Gen. (2018), Hybrid evolutionary optimization with learning for production scheduling: state-of-the-art survey on algorithms and applications. International Journal of Production Research 56:1-2, pages 193-223.
- Mohibullah Sahu D., (2021), Genetic Algorithm for Resource Levelling Problem in Construction Projects. In: Das B., Barbhuiya S., Gupta R., Saha P. (eds) Recent Developments in Sustainable Infrastructure. Lecture Notes in Civil Engineering, vol 75. Springer, Singapore. https://doi.org/10.1007/978-981-15-4577-1 73
- Mushi, Allen R (1997), Algorithms for the resource levelling problem. PhD thesis, Dublin City University.
- Ntardas D., A. Tzanetos and G. Dounias, (2020), Intelligent Nature-Inspired Approaches for Optimal Resource Levelling in a High Voltage Alternating Current Submarine Link Terminal Station Project, 11th International Conference on Information, Intelligence, Systems and Applications (IISA, 2020, pp. 1-6, Doi: 10.1109/IISA50023.2020.9284385.
- Okechukwu Bruno-Kizito Nwadigo, Nicola Naismith, Ali GhaffarianHoseini, Amirhosein GhaffarianHoseini and John Tookey (2021), Construction project planning and scheduling as a dynamic system: a content analysis of the current status, technologies and forward action, Smart and Sustainable Built Environment, vol. ahead-of-print no. ahead-of-print, DOI: https://doi.org/10.1108/SASBE-02-2021-0022.
- Petersohn Barbara , Traci Drummond, Melanie Maxwell and Kelly Pepper (2013), Resource leveling for a mass digitization project, Library Management, vol. 34 no. 6/7, DOI: https://doi.org/10.1108/LM-05-2012-0029.
- Rieck J., Zimmermann J. (2015), Exact Methods for Resource Leveling Problems. In: Schwindt C., Zimmermann J. (eds) Handbook on Project Management and Scheduling Vol.1. International Handbooks on Information Systems. Springer, Cham. https://doi.org/10.1007/978-3-319-05443-8\_17

22

Yousef Rabbani

#### A GOAL PROGRAMMING LINEAR MODEL FOR SIMULTANEOUS PROJECT

Sameh El-Sayegh (2018), Resource levelling optimization model considering float loss impact, Engineering, Construction and Architectural Management, vol. 25 no. 5, DOI: https://doi.org/10.1108/ECAM-10-2016-0229

- Shadrack Mutungi Simon, (2021), Evaluating the challenges and benefits associated with resource planning and leveling in the Kenyan Construction Industry, Global Journal of Engineering and Technology Advances, 2021, 06(02), 151-158.
- Tomotani João Vitor, Marco Aurélio de Mesquita. (2018), Lot sizing and scheduling: a survey of practices in Brazilian companies. Production Planning & Control, The Management of Operations, Volume 29, 2018 Issue 3
- Yu Peng and Jang Hee Lee (2013), Optimal technology selection considering input levels of resource, Industrial Management & Data Systems, vol. 113 no. 1, DOI: https://doi.org/10.1108/02635571311289665
- Zohrehvandi Shakib, Mario Vanhoucke and Mohammad Khalilzadeh (2020), A project buffer and resource management model in energy sector; a case study in construction of a wind farm project, International Journal of Energy Sector Management, vol. 14 no. 6, DOI: https://doi.org/10.1108/IJESM-10-2019-0025

#### COPYRIGHTS

 $(\mathbf{\hat{n}})$ 

cc

©2021 The author(s). This is an open access article distributed under the terms of the Creative Commons Attribution (CC BY 4.0), which permits unrestricted use, distribution, and reproduction in any medium, as long as the original authors and source are cited. No permission is required from the authors or the publishers.