

# An overview of plant growth promoting rhizobacteria and their influence on

# essential oils of medicinal plants

Behzad Shokati<sup>1\*</sup>, Zohreh Poudineh<sup>2</sup>

1. Young Researchers and Elite Club, Islamic Azad University, Maragheh Branch, Maragheh, Iran

2. Department of Agronomy, Faculty of Agriculture, Islamic Azad University, Zahedan Branch, Zahedan, Iran

#### Abstract

One of the important and necessary practices for improving nutrients availability in sustainable agriculture is using microorganisms. Beside the negative effects of chemical fertilizers on the soil and human health, plant growth promoting rhizobacteria are known as an alternative to supply the organic nutrients of plants during the past decades. Enriching soil fertility by eco-friendly methods in medicinal plants could wellsupport plants growth and production. Most studies found that bio-fertilizers such as Plant Growth Promoting Rhizobacteria (PGPR) could promote physio-morphological characteristics and yield of medicinal plants. The mechanisms of plant growth promoting rhizobacteria could be summarized in symbiotic and associative nitrogen fixation, solubilization and mineralization of nutrients, production of phytohormones, vitamins, and antagonistic components against pathogens which enhance plant resistance to the stress and non-stress conditions. This paper also concluded that the soil type, environmental variables, soil management practices, microbial interactions and plant species could affect bacterial diversity and composition of the rhizosphere. Three major secondary metabolites of medicinal plants such as Terpenoids, phenolics and alkaloids were also increased due to the impact of microorganisms in metabolic pathway of plants such as Jasmonic acid signaling pathway. Thereby, significant increases in growth and yield of medicinal plants in response to inoculation with PGPR could be one of the promising approaches in sustainable agriculture.

Keywords: Bio-fertilizer, essential oils, mycorrhiza, N-fixation bacteria, P- solubilizing bacteria

**B.** Shokati and **Z.** Poudineh. 2017. 'An overview of plant growth promoting rhizobacteria and their influence on essential oils of medicinal plants'. *Iranian Journal of Plant Physiology* 7 (3), 2051-2061.

#### Introduction

Essential oils due to the therapeutic activities have a great importance in the cultivation of medicinal plants while yield

\*Corresponding author *E-mail address: behzad.shokati66@gmail.com* Received: September, 2016 Accepted: April, 2017 quantity comes in the second order of importance. For some medicinal plants, sustainable agricultural approaches are the best method to achieve better performance on the account of the harmony with nature; therefore, global approach is more focused on eco-friendly production of medicinal plants using sustainable

agricultural systems (Sharifi Ashorabadi et al., 2002). The term bio-fertilizer refers to the microbial inoculants that contain one or more beneficial soil organisms, such as nitrogen fixing, phosphate solubilizing or cellulolytic microorganisms that provide the plant nutrient needs in a form which could be assimilated by the plant (Mohammadi et al., 2012). Since chemical fertilizers could not supply crop nutrients directly, organic fertilizers are applied with special bacteria and fungi. In fact, bio-fertilizers could be introduced as a good alternative to chemical fertilizers eliminating several negative impacts of the chemical fertilizers on the environment and sustainable agriculture (Wu et al., 2005). N fixation bacteria such as Rhizobium and cyanobacteria, bio-inoculants namely, Azotobacter, Azospirillum, Phosphorus Solubilizing Bacteria (PSB), siderophores, and Vesicular Arbuscular Mycorrhiza (VAM) could be regarded as a broad spectrum of bio-fertilizers (Gupta, 2004).

Recently. environmentally-friendly agricultural practices have attracted a lot of attention. A considerable number of bacterial species could handle a beneficial effect on plant growth. Application of these bacteria and crop production have been the focus of many studies in agriculture. Microbial populations are key components of the soil-plant continuum where they are involved in interactions affecting plant development (Vassilev et al., 2006). Plant growth promoting rhizobacteria (PGPR) or rootcolonizing bacteria are known as effective factors

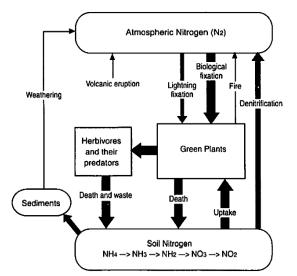


Fig. I. Nitrogen fixation cycle

for plant growth. In fact, most of the effective colonizers are from species of Azospirillum, Alcaligenes, Arthrobacter, Acinetobacter, Bacillus, Burkholderia, Enterobacter, Erwinia, Flavobacterium, Pseudomonas, and Rhizobium, Serratia (Krishnamurthy et al., 1998 and Tilak et al., 2005). PGPR plays an important role in many of ecosystem processes such as those involved in the biological control of plant pathogens, N solubilizing of nutrients, fixation. and phytohormone synthesis. general, the In beneficial effects of these rhizobacteria on plant growth can be categorized into direct or indirect mechanisms (Lugtenberg and Kamilova, 2009).

# Direct mechanisms Nitrogen fixation

The process of micro-organisms fixing atmospheric nitrogen is called Biological Nitrogen Fixation (BNF) where using a complex enzyme system known as nitrogenase,  $N_2$  in the atmosphere changes to ammonia (Fig. I). This is mostly done within subsoil plant nodules making the nitrogen available for assimilation by plants (Odame, 1997).

Nitrogen fixing organisms are generally categorized as (a) symbiotic  $N_2$  fixing bacteria including members of the family rhizobiaceae which forms symbiosis with leguminous plants (e.g. rhizobia) (Zahran, 2001) and non-leguminous trees (e.g. Frankia) and (b) non-symbiotic (free living, associative and endophytes)  $N_2$  fixing bacteria.

Examples of free living nitrogen fixing bacteria are classified into obligate anaerobes (Clostridium pasteurianum), obligate aerobes (Azotobacter), facultative anaerobes, Oxygenic photosynthetic bacteria (Nostoc commune species of belonging to cyanobacterium), Anoxygenic photosynthetic bacteria, (Rhodobacter), and some methanogens (Bhattacharyya and Jha, 2012; Mohammadi and Sohrabi, 2012). Generally, rhizobacteria could affect plant in two ways: some rhizobacteria fix atmospheric nitrogen, making it available to the plant and thereby promoting plant growth in nitrogen-deficient soils. Other rhizobacteria directly impress plant growth by production of hormones. These beneficial root-interactive microbes are complex and cumulative because of their ability in interactions with plants, pathogens, antagonists, and environmental factors (Babalola, 2010).

# Phosphate solubilization

Soil P is mainly found in insoluble forms which is not available for plants, while the plants absorb it only in two soluble forms, the monobasic ( $H_2PO^{-4}$ ) and the dibasic ( $HPO_4^{-2}$ ) ions (Bhattacharyya and Jha, 2012). The phosphomicroorganisms which are mainly bacteria and fungi, make insoluble phosphorus available to the plants (Gupta, 2004) (Fig. II). Some of the soil bacteria and a few species of fungi by secreting organic acids can bring insoluble phosphate into soluble forms (Gupta, 2004). Examples of P-Solubilizing (PSB) Bacteria are Bacillus, Beijerinckia, Burkholderia, Enterobacter, Erwinia, Flavobacterium, Microbacterium, Pseudomonas and Serratia (Bhattacharyya and Jha, 2012).

A universal and important symbiosis phenomenon in the nature is Mycorrhiza, and *Arbuseular Mycoriza* (AM) is the most widespread mycorrhiza type developed from the terrestrial plant roots and *Zygomycete* fungus (Lin et al., 2010). AM is one of the essential factors in lowinput sustainable agriculture so that, production of many agricultural and horticultural crops in soil is dependent on it (Bethlenfalvay and Linderman, 1992). Most studies show that in the presence of Mycorrhiza increase in absorption of mineral nutrition and plants growth, tolerability to the

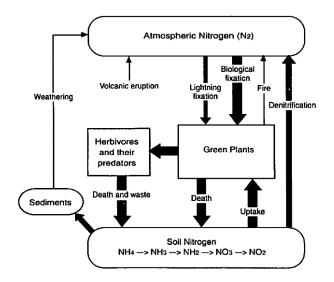


Fig. II: Phosphorous fixation cycle.

drought, and toxic pollution could be seen (Fig. III).

# Siderophore production

Iron is a vital nutrient for almost all forms of life. In the aerobic environment, iron occurs principally as Fe<sup>3+</sup> and is likely to form insoluble hydroxides and oxyhydroxides, thus making it generally inaccessible to both plants and microorganisms (Rajkumar et al., 2010). The best implications to free-living rhizobia are siderophore production and cross-utilization as compared to siderophore non-producing strains for being able to survive better in soil (Raaijmakers et al., 1995). Most of the siderophores are water-soluble and can be divided into extracellular siderophores and intracellular siderophores (Ahemad and Kibret, 2014). In addition to being able to use their own ferri-siderophore complexes, S. meliloti and Bradyrhizobium japonicum can also utilize iron complexed to siderophores produced by other rhizospheric microorganisms (Loper and Henkels, 1999). Besides iron, siderophores also form stable complexes with other heavy metals that are of environmental concern, such as Al, Cu, Cd, Ga, P and Zn, as well as with radionuclides including U and Np (Neubauer et al., 2000). Hence, bacterial siderophores help to reduce the stresses imposed on plants by high soil levels of heavy metals (Ahemad and Kibret, 2014).

# **Indirect mechanisms**

The application of PGPR could indirectly control plant diseases and keep them from negative effects of environmental stress conditions and in some ways, could promote plant characteristics (Kamilova and Lugtenberg, 2009; Vacheron et al., 2013). Then, indirect effects of PGPRs could be linked to the production of phytohormones and biocontrol agents.

# **Phytohormones**

Several PGPR strains like *Azospirillum brasilense* are able to produce NO which is involved in the auxin signaling pathway controlling lateral root formation (Molina-Favero

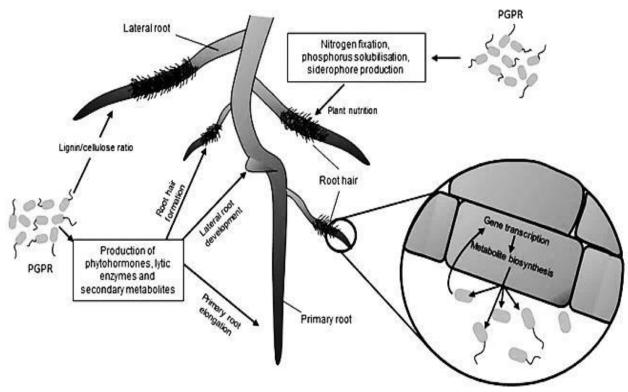


Fig. III. Impact of phyto-stimulating PGPR on root system architecture (RSA), nutrient acquisition, and root functioning

et al., 2008). DAPG (2,4-diacetylphloroglucinol) is a well-known antimicrobial compound produced biocontrol fluorescent pseudomonads by (Couillerot et al., 2009) and at lower concentrations involved in systemic resistance (Bakker et al., 2007), stimulating root exudation (Phillips et al., 2004) and enhancing root branching (Walker et al., 2011). Cytokinin production (especially Zeatin) has been documented in various PGPR like Arthrobacter giacomelloi, Azospirillum brasilense, Bradyrhizobium japonicum, Bacillus licheniformis, Pseudomonas fluorescens and Paenibacillus polymyxa (Vacheron et al., 2013). Cytokinins stimulate plant cell division, control root meristem differentiation and induce proliferation of root hairs while inhibiting lateral root formation and primary root elongation (Riefler et 2006). al., Ethylene is another kev phytohormone, which inhibits root elongation and auxin transport, promotes senescence and abscission of various organs and leads to fruit ripening (Glick et al., 2007). The ability of Azospirillum brasilense to produce ethylene presumably promotes root hair development in tomato plants (Ribaudo et al., 2006). Several reports have revealed that ABA produced by PGPRs is involved in drought stress by closing stomata and limiting water loss (Bauer et al., 2013). Production of gibberellins has been documented in several PGPR belonging to Achromobacter xylosox-idans, Acinetobacter calcoaceticus, Azospirillum spp., Azotobacter spp., Bacillus spp., Herbaspirillum seropedicae, Gluconobacter dia-zotrophicus and rhizobia (Gutiérrez-Mañero, 2001, Bottini et al., 2004, Dodd et al., 2010). Gibberellins promote primary root elongation and lateral root extension (Yaxley et al., 2001). Although the production of hormones by PGPR has been well described, the determinants genetic involved in their biosynthesis remain largely unknown and affected bacterial mutants in hormone biosynthesis are mostly lacking (Vacheron et al., 2013) (Fig. III).

Table 1
Effects of PGPR strains on medicinal plants growth characteristics and essential oil yield

PGPR	Plant species	Results of addition of bacteria to plants	References
G. moseae and B. subtilis	Thymus daenensis	75% increase in shoot /root dry weight, 117% in plant yield and stimulated essential oil yield by 93 % compared to non-inoculated controls or to plants single inoculated.	(Bahadori et al., 2013)
Arbuseular Mycoriza	Lemon grass (Symbopogon martini) and on mint (Mentha arvensis)	Percentage of essential oil and essential yield increased by mycorrhizal inoculation in comparison with non-inoculated	(Gupta, 1990) Khaliq, 1997)
Glomus macrocarpum and Glomus fasciculatum	Foeniculum vulgare.	Growth characteristics and essential oil concentration significantly improved	(Kapoor et al., 2004)
Polymyxa and Azospirillum brasilense	Palmarosa ( <i>Cymbopogon martini</i> )	Biomass and phosphorus content maximized	(Ratti et al., 2001)
Glomus macrocarpum and Glomus fasiculatum	Fennel (Foeniculum vulgare)	Improved properties as follow; number of umbels in plant, seed weight, phosphorus concentration, biomass, percentage of AM root colonization, root and amount of essence (concentration of essential oil).	(Kapoor et al., 2004)
Pseudomonas fluorescens and Azospirillum brasilense	Marigold (Tagetes minuta)	Essential oil and phenolic content by single inoculation and co-inoculation of <i>Pseudomonas</i> <i>fluorescens</i> and <i>Azospirillum brasilense</i> had been significantly increased	(Cappellari et al., 2013)
Azotobacter Chroococcum + Bacillus megaterium +Bacillus circulanse	Rosmarinus officinalis	Plant height; number of branches; plant fresh and dry weights, oil percentage and yield in fresh herb and total carbohydrates were increased compared to other biofertilizers treatments	(Abdullah et al., 2012)
G. moseae and B. subtilis	Not specific plant	Plant P uptake improved and enhanced essential oil content	(Artursson et al., 2006)
G. fasciculatum	Basil (Ocimum basilicum),	Inoculation significantly increased essential oil content and yield	(Rasouli- Sadaghiani et al., 2010)
Arbuseular Mycoriza	Basil (Ocimum basilicum),	Linalool formed the highest relative abundance of the main compounds in leaf essential oils	(Rasouli- Sadaghiani et al. 2010)
Azotobacter chroococcum and Azospirillum lipoferum	Coriander, Fennel, Davana turmeric and Dill	Increased yield and essential oil	(Kumar et al., 2002; Mahfouz and Sharaf-Eldin, 2007; Velmurugan and Chezhiyan, 2008; Kumar et al. 2009 and Darzi et al., 2012) (Shafagh-
Rhizobium bacteria	fenugreek (Trigonella foenum-graecum)	promote dill ( <i>Anethum graveolens</i> L.) fresh and dry weight, height and umbel number, essential oil and yield components	Kolvanagh and Shokati, 2010, Shokati and Ghassemi- Golezani, 2013 and Shokati and Zehtab-Salmasi, 2014)
Pseudomonas fluorescens, Bacillus subtilis, Sinorhizobium meliloti, and Bradyrhizobium	Origanum majorana L.	P. <i>fluorescens</i> and <i>Bradyrhizobium</i> sp. showed significant increases in shoot length, shoot weight, number of leaf, number of node, and root dry weight	(Banchio et al. 2008)

# **Biocontrol agents**

One of the environmentally friendly approaches in bio-controlling of diseases is using PGPRs. In this sense, interaction of some rhizobacteria with the plant roots can result in against some plant resistance pathogenic bacteria, fungi, and viruses. This phenomenon is called Induced Systemic Resistance (ISR) (Lugtenberg and Kamilova, 2009). In this process, rhizobacteria produce could antifungal metabolites like, HCN, phenazines, pyrrolnitrin, 2,4-diacetylphloroglucinol, pyoluteorin, viscosinamide, and tensin (Bhattacharyya and Jha, 2001). Moreover, ISR involves jasmonate and ethylene signaling within the plant and these hormones stimulate the host plant defense responses against a variety of plant pathogens (Glick et al., 2007). More results of PGPR strains on medicinal plants growth characteristics and essential oil contents are shown in Table 1.

Beside the positive effects of PGPRs on medicinal plants shown in Table 1, it should be mentioned that there are significant differences between the effectiveness of PGPRs. In a study to evaluate PGPR strains Pseudomonas fluorescens, Bacillus subtilis, Sinorhizobium meliloti, and Bradyrhizobium, it was found that only P. fluorescens and Bradyrhizobium sp. showed significant increases in shoot weight, shoot length, number of nodes, number of leaves, and root dry weight of Origanum majorana L. (Sweet marjoram) in comparison with control plants or plants treated with other PGPRs (Banchio et al., 2008). On the other hand, another important point to establish a strong relationship between medicinal plants and PGPRs is the genus of plant which had a meaningful effect on microbial population. Ahmed Eman et al. (2014) reported a significant difference in densities of microbial count in the rhizosphere of eleven medicinal plants viz., Ocimum basilicum, Marrubium vulgare, Melissa officinals, Origanum syriacum, Quisqualis indica, Solidago virgaurea, Melilotus officinalis, Cymbopogon citratus, Matricaria chamomilla, Thymus vulgaris, and Majorana hortensis where the lowest populations were found in the rhizosphere of M. chamomilla and M. hortensis. Similar results have been reported showing that beside the soil type, environmental variables, soil management practices and microbial interactions, plant species could affect the diversity and composition of bacterial taxa in the rhizosphere (Backman et al., 1997, Bashan et al., 2008, Chet and Chernin, 2002, Khalid et al., 2004).

PGPRs in addition to increasing essential oil yield, biomass, and absorption of nutrients are associated with activation of octadecanoid, shikimate, jasmonate, and terpenoid pathways. In fact, one of the benefits of replacing PGPRs is developing stable formulation of antagonistic PGPR (Ghorbanpour et al., 2015). The Jasmonic Acid (JA) signaling pathway is generally regarded as an integral signal for the biosynthesis of many plant secondary products including terpenoids, flavonoids, alkaloids, and phenylpropanoids. Many elicitors (like pathogens and PGPRs) stimulate endogenous JA biosynthesis in plants, so the JA signaling pathway functions as a transducer or mediator for elicitor signaling pathways, leading to the accumulation of secondary metabolites in plants (Mueller et al. 1993). Application of methyl-jasmonate (0.5 mM) significantly increased the quantity of monoterpenes in basil (Ocimum basilicum) via increasing the number of transcripts of the enzymes linked to metabolic pathways of monoterpenes (Kim et al. 2003). It should be mentioned that, terpenoids, phenolics and alkaloids are the three major groups of secondary plant metabolites used for pharmacological and therapeutical purposes (Ghorbanpour et al. 2015). Biosynthesis of terpenoids depends on the primary metabolism, e.g., photosynthesis, and oxidative pathways for carbon and energy supply (Singh et al. 1990). Accordingly, Copetta et al. (2006) suggested that increases in total essential oils yield of basil (O. basilicum) in response to inoculation were not merely due to increased biomass, and might have resulted from increased biosynthesis of terpenes. Some of the PGPRs proved to be biotic elicitors for the production of secondary metabolites in medicinal and aromatic plants are presented in Table 2.

According to Table 2, infection by microorganisms as well as physiological and genetic factors and environmental conditions are the main agents affecting the accumulation and composition of secondary metabolites in plants.

As an environmentally friendly strategy, PGPRs should be considered to achieve sustainable high yields of industrially important secondary metabolites in plants using minimum chemical inputs (Ghorbanpour and Hatami, 2014).

#### Conclusion

The trade and cultivation of medicinal and aromatic plants is an important sector in agriculture in many countries. Medicinal and aromatic plants are the main source of the wellknown drugs. Increases in the prices of chemical fertilizers, avoidance of soil pollution, and the need for finding methods for increasing essential oil contents, led scientists to use bio-fertilizers like plant growth promoting rhizobacteria which would be an environmentally friendly approach. This paper by reviewing the necessity of PGPR application also indicated that PGPRs such as N fixation bacteria, Phosphorus Solubilizing Bacteria (PSB), Vesicular Arbuscular Mycorrhiza (VAM) and siderophores could improve essential oil of medicinal plant contents compared to chemical fertilizers or non-inoculated plants. This paper also concluded that the soil type, environmental variables, soil management practices, microbial interactions, and plant species could affect

Table 2

Efficient biotic elicitors used for the production of secondary metabolites in different plant species (Adapted from Egamberdieva et al., 2015)

PGPRs as elicitors		Elicitation of secondary	Reference	
	Plant species	metabolites		
Pseudomonas putida		Hyoscyamine and	(Ghorbanpour	
and fluorescens	Hyoscyamus niger L.	scopolamine	et al., 2013)	
Pseudomonas putida		Cis-thujone, camphor,	(Ghorbanpour	
and fluorescens	Salvia officinalis L.	1,8-cineole	et al., 2014)	
Bacillus polymyxa,				
Pseudomonas putida,			Wafadar	
Azotobacter	Stevia rebaudiana	Stevioside	(Vafadar	
chroococcum, and Glomus			et al., 2013)	
intraradices				
Arbuscular mycorrhizal	Rose-scented geranium (Pelargonium sp.)	Citronellol, geraniol,	(Dursen d	
and phosphatesolubilizing		geraniol, and	(Prasad	
bacteria		10-epi-γ eudesmol	et al., 2012)	
Pseudomonas		Monoterpenes and	(Cappellari	
fluorescens and	Tagetes minuta	·		
Azospirillum brasilense		phenolic compounds	et al., 2013)	
Pseudomonas		Dhonolio compoundo		
aeruginosa and	Pisum sativum	Phenolic compounds	(Bahadur	
Pseudomonas		(gallic, cinnamic, and	et al., 2007)	
fluorescens		ferulic acid)		
Hormonema ssp.	Brugmansia candida	Hyoscyamine and	(Pitta-Alvarez	
homogenates	Bruymunsia canalad	scopolamine	et al., 2000)	
Bacillus cereus	Salvia miltiorrhiza	Salvia miltiorrhiza Tanshinone Bunge		
Buchius cereus	Bunge			

bacterial diversity and composition of the rhizosphere.

#### References

- Abdullah, A.T., M.S. Hanafy, E.O. EL-Ghawwas and Z.H. Ali. 2012. 'Effect of compost and some biofertilizers on growth, yield, essential oil productivity and chemical composition of *Rosmarinus officinalis* L. plants'. *J. Hortic. Sci. Ornam. Plants*. 4(2): 201-214.
- Ahemad, M. and M. Kibret. 2014.' Mechanisms and applications of plant growth promoting rhizobacteria: Current perspective'. *J. King Saud Uni.* 26(1):1–20.
- Ahmed Eman, A., A. Hassan Enas, K.M.K. El Tobgy and E.M. Ramadan. 2014. Valuation of rhizobacteria of some medicinal plants for plant growth promotion and biological control'. Ann. Agri. Sci. 59(2):273–280.
- Artursson, V., R.D. Finlay and J.K. Jansson. 2006. 'Interactions between arbuscular mycorrhizal fungi and bacteria and their potential for stimulating plant growth'. *Environ. Microb.* 8(1): 1–10.
- Babalola, O.O. 2010. 'Beneficial bacteria of agricultural importance'. *Biotechnol. Lett*. 32(11): 1559-1570.
- Backman, P.A., M. Wilson and J.F. Murphy. 1997. 'Bacteria for biological control of plant diseases'. In: Rechcigl NA, Rechcigl JE (eds) Environmentally safe approaches to crop disease control. Lewis, Boca Raton, FL.
- Bahadori, F., E. Sharifi Ashorabadi, M. Mirza, M. Matinizade and V. Abdosi. 2013. 'Improved growth, essential oil yield and quality in Thymus daenensis celak on mycorrhizal and plant growth promoting rhizobacteria inoculation'. *Int. J. Agron. Plant. Pro.* 4(2): 3384-3391.
- Bahadur, A., U.P. Singh, B.K. Sarma, D.P. Singh, K.P. Singh and A. Singh. 2007. 'Foliar application of plant growth-promoting rhizobacteria increases antifungal compounds in pea (*Pisum sativum*) against *Erysiphe pisi'*. Mycobiol. 35(3):129–134.
- Bakker, P.A., C.M. Pieterse and L.C. van Loon. 2007. 'Induced systemic resistance by

fluorescent Pseudomonas spp'. *Phytopathol.* 97(2):239–243.

- Banchio, E., C. Bogino Pablo, J. Zygadlo and W. Giordano. 2008. 'Plant growth promoting rhizobacteria improve growth and essential oil yield in *Origanum majorana* L'. *Biochem. Syst. Ecol.* 36(10): 766–771.
- Bashan, Y., M.E. Puente, L.E. de-Bashan and J.P. Hernandez. 2008. 'Environmental uses of plant growth promoting bacteria'. In: Barka EA, Clement C (eds) Plant-microbe interactions. 94-100.
- Bauer, H., P. Ache, S. Lautner, J. Fromm, W. Hartung and A.S. Al-RasheidKhaled. 2013. 'The stomatal response to reduced relative humidity requires guardcell-autonomous ABA synthesis'. Curr. Biol. 23(1): 53–57.
- Bethlenfalvay, G. J. and R. G. Linderman. 1992. 'Mycorrhizae in sustainable agriculture'. ASA Special Publication., USA.
- Bhattacharyya, P.N. and D.K. Jha. 2012. 'Plant growth-promoting rhizobacteria (PGPR): emergence in agriculture'. *World J. Microbiol. Biotechnol.* 28(4): 1327–1350.
- Bottini, R., F. Cassán and P. Piccoli. 2004. 'Gibberellin production by bacteria and its involvement in plant growth promotion and yield increase'. *Appl. Microbiol. Biotechnol.* 65(5): 497–503.
- Cappellari, L.D.R., M.V. Santoro, F. Nievas, W. Giordano and E. Banchio. 2013. 'Increase of secondary metabolite content in marigold by inoculation with plant growthpromoting rhizobacteria'. *Appl. Soil. Ecol.* 70: 16–22.
- Chet, I. and L. Chernin. 2002. 'Biocontrol, microbial agents in soil'. In: Bitton G (ed) Encyclopedia of environmental microbiology. Willey, New York.
- **Copetta, A., G. Lingua** and **G. Berta**. 2006. 'Effects of three AM fungi on growth, distribution of glandular hairs, and essential oil production of *Ocimum basilicum* L. var. Genovese'. *Mycorrhiza*. 16(7):485–494.
- Couillerot, O., C. Prigent-Combaret, J. Caballero-Mellado and Y. Moënne-Loccoz. 2009.'Pseu- domonas fluorescens and closely- related fluorescent pseudomonads as biocontrol agents of soil-bornephy-

topathogens'. *Lett. Appl. Microbiol.* 48(5): 505–512.

- Darzi, M.T., M.R. Haj Seyed Hadi and F. Rejali. 2012. 'Effects of the application of vermicompost and nitrogen fixing bacteria on quantity and quality of the essential oil in Dill (*Anethum graveolens*)'. *J. Medic. Plants. Res.* 6(21): 3793-3799.
- Dodd, I.C., N.Y. Zinovkina, V.I. Safronova and A.A. Belimov. 2010. 'Rhizobacterial mediation of plant hormone status'. *Ann. Appl. Biol.* 157(3): 361–379.
- **Egamberdieva, D., S. Shrivastava** and **A. Varma**. 2015.'Plant-Growth-Promoting Rhizobacteria (PGPR) and Medicinal Plants'. Springer Cham Heidelberg New York Dordrecht London.
- Ghorbanpour, M., M. Hatami, KH. Kariman and
  K. Khavazi. 2015. 'Enhanced Efficiency of Medicinal and Aromatic Plants by PGPRs. Springer Cham Heidelberg New York Dordrecht London. Chapter 3.
- **Ghorbanpour, M.** and **M. Hatami**. 2014. 'Biopriming of *Salvia officinalis* L. seed with plant growth promoting rhizobacteria (PGPRs) changes the invigoration and primary growth indices'. *J. Biol. Environ*. *Sci.* 8:29–36.
- **Ghorbanpour, M., M. Hatami** and **K. Khavazi**. 2013. 'Role of plant growth promoting rhizobacteria on antioxidant enzyme activities and tropane alkaloid production of *Hyoscyamus niger* under water deficit stress'. *Turk. J. Biol.* 37:350–360.
- Glick, B.R., Z. Cheng, J. Czarny and J. Duan. 2007. 'Promotion of plant growth by ACC deaminase- producing soil bacteria'. *Eur. J. Plant. Pathol.* 119(2): 329–339.
- **Gupta, A.K.** 2004. 'The complete technology book on biofertilizers and organic farming'. Nation Ins. Indust. Res. Pre. India.
- Gutiérrez-Mañero, F.J., B., Ramos-Solano, A. Probanza, J. Mehouachi, F.R. Tadeo and M. Talon. 2001. 'The plant-growth promoting rhizobacteria Bacilluspumilus and Bacillus licheniformis produce high amounts of physiologically active gibberellins'. *Physiol. Plant.* 111(2): 206– 211.

- **Kapoor, R., B. Giri** and **K.J. Mukerji**. 2004. 'Improved growth and essential oil yield quality in (*Foeniculum vulgare* mill) on mycorrhizal inoculation supplemented with p-fertilizer'. *Bioresour. Technol*. 93(3): 307-311.
- Khalid, A., M. Arshad and Z.A. Zahir. 2004. 'Screening plant growth promoting rhizobacteria for improving growth and yield of wheat'. J. Appl. Microbiol. 96(3):473–480.
- Khaliq, A. and K.K. Janardhanan. 1997.' Influence of vesicular arbuscular mycorrhizal fungi on the productivity of cultivated mints'. *J. Med. Aromat. Plant Sci.* 19(1): 7-10.
- Kim, S.T., K.S. Cho, S.G. Kim, S.Y. Kang and K.Y. Kang. 2003. 'A rice isoflavone reductaselike gene, OsIRL, is induced by rice blast fungal elicitor'. *Mol Cell1*. 6(2): 224–231.
- Krishnamurthy, K. and S.S. Gnanamanickam. 1998. 'Biological control of rice blast by Pseudomonas fluorescens strains Pf-14: evaluation of a marker gene and formulations'. *Biol. Control.* 13(1): 158– 165.
- Kumar, S., G.R. Choudhary and A.C. Chaudhari. 2002. Effects of nitrogen and biofertilizers on the yield and quality of coriander (*Coriandrum sativum* L.). Ann. Agric. Res. 23(4): 634-637.
- Kumar, T.S., V. Swaminathan and S.Kumar. 2009. 'Influence of nitrogen, phosphorus and biofertilizers on growth, yield and essential oil constituents in ratoon crop of davana (*Artemisia pallens* Wall.). *J. Environ. Agric. Food. Chem.* 8(1): 86-95.
- Lin, L., Z. Guoying, G. Liang and L. He. 2010.' The resource investigation and ecological distribution of mycorrhizal fungi associated with *Camellia oleifera*'. 2nd Con. *Environ. Sci. Info. Appl. Technol.* 507-511.
- Loper, J.E. and M.D. Henkels. 1999. 'Utilization of heterologous siderophores enhances levels of iron available to *Pseudomonas putida* in the rhizosphere'. *Appl. Environ. Microbiol.* 65(12): 5357–5363.
- Lugtenberg, B. and F. Kamilova. 2009. 'Plant-Growth-Promoting Rhizobacteria'. Ann. *Rev. Microbiol.* 63(1): 541–556.

- Mahfouz, S.A. and M.A. Sharaf-Eldin. 2007. 'Effect of mineral vs. biofertilizer on growth, yield, and essential oil content of fennel (*Foeniculum vulgare* Mill.). *Int. Agrophysics*. 21(4): 361-366.
- Mohammadi, K.H. and Y.Sohrabi. 2012. 'Bacterial biofertilizers for sustainable crop production: a review'. *ARPN J. Agric. Biol. Sci.* 5(7): 307-316.
- Molina-Favero, C., C.M. Creus, M. Simontacchi, S. Puntarulo and L. Lamattina. 2008. 'Aerobicnitric oxide production by Azospirillum brasilense Sp245 and its influence on root architecture in tomato'. *Mol. Plant Microbe. Interact.* 21(7): 1001– 1009.
- Mueller, M.J., W. Brodschelm, E. Spannagl and M.H. Zenk. 1993. 'Signaling in the elicitation process is mediated through the octadecanoid pathway leading to jasmonic acid'. *Proc. Natl. Acad. Sci. USA*. 90(16):7490–7494.
- Neubauer, U., G. Furrer, A. Kayser and R. Schulin. 2000. 'Siderophores, NTA, and citrate: potential soil amendments to enhance heavy metal mobility in phytoremediation'. *Int. J. Phytorem*. 2(4): 353–368.
- **Odame, H.** 1997.' Biofertilizer in Kenya: Research, production and extension dilemmas'. *Biotechnol. Develop. Moni.* 30(1): 20-23.
- Phillips, D.A., T.C. Fox, M.D. King, T.V. Bhuvaneswari and L.R. Teuber. 2004. 'Microbial product trigger aminoacid exudation from plant roots'. *Plant. Physiol.* 136(1): 2887–2894.
- Pitta-Alvarez, S.I., T.C. Spollansky and A.M. Giulietti. 2000. 'Scopolamine and hyoscyamine production by hairy root cultures of *Brugmansia candida*: influence of calcium chloride, hemicellulase and theophylline'. *Biotechnol. Lett.* 22:1653– 1656.
- Prasad, A., S. Kumar and A. Pandey. 2012. 'Microbial and chemical sources of phosphorus supply modulate the field and chemical composition of essential oil of rose-scented geranium (Pelargonium)

species) in sodic soils'. *Biol. Fertil. Soil.* 48(1):117–122.

- Raaijmakers, J., M. Van, I. der Sluis, M. Koster, P.A.H.M. Bakker, P.J. Weisbeek and B. Schippers. 1995. 'Utilization of heterologous siderophores and rhizosphere competence of fluorescent Pseudomonas spp'. *Can. J. Microbiol*. 41(2): 126–135.
- Rajkumar, M., N. Ae, M. N. V. Prasad and H. Freitas. 2010. 'Potential of siderophoreproducing bacteria for improving heavy metal phytoextraction'. *Trends Biotechnol*. 28(3):142–149.
- Rasouli-Sadaghiani, MH., A. Hassan, M. Barin, Y. Rezaee Danesh and F. Sefidkon. 2010. 'Effects of arbuscular mycorrhizal (AM) fungi on growth, essential oil production and nutrients uptake in basil'. *J. Medic. Plants Res.* 4(21): 2222-2228.
- Ratti, N., S. Kumar, H.N. Verma and S.P. Gautam. 2001. 'Improvement in bioavailability of tricalcium phosphate to *Cymbopogon martini* var. motia by *rhizobacteria*, amf and *azospirillum* inoculation'. *Microbiol. Res.* 156(2): 145-149.
- Ribaudo, C.M., E.M. Krumpholz, F.D.R. Cassán, Bottini, M.L. Cantore and J.A. Cura. 2006. 'Azospirillum sp. promotes root hair development in tomato plants through a mechanism that involves ethylene'. J. Plant Growth Reg. 25(2): 175–185.
- Riefler, M., O. Novak, M. Strnad and T. Schmülling. 2006. 'Arabidopsis cytokinin receptor mutants reveal functions in shoot growth, leaf senescence, seed size, germination, root development, and cytokininm etabolism'. *Plant Cell*. 18(1): 40–54.
- Shafagh-Kolvanagh, J. and B.Shokati. 2010. 'Effect of different intercropping patterns on shoot parts of dill and fenugreek'. *Int. J. Plant Ainmal Environ. Sci.* 2(3): 115-120.
- Sharifi Ashorabadi, A., G.H. Normohammadi, A. Matin, A., Ghalavand and M.H. Lebaschi. 2002. 'Comparison efficiency consumption energy in different method of soil fertility (chemical, quality and integrated, organic)'.

J. Res. Construction Rangeland. 57(1): 91-97.

- Shokati, B. and K. Ghassemi-Golezani. 2013. 'Effects of fenugreek and dill different intercropping patterns and harvesting times on essential oil of dill'. *Cercetări Agronomice în Moldova*. 3(3): 89-94.
- Shokati, B. and S. Zehtab-Salmasi. 2014.' Effect of different intercropping patterns on yield and yield components of dill and fenugreek'. *Azarian J. Agric.* 1(1):1-5.
- Singh, N., R. Luthra and R.S. Sangwan. 1990. 'Oxidative pathways of essential oil biosynthesis in the developing *Cymbopogon flexuosus* leaf'. *Plant Physiol*. Biochem. 28:703–710.
- Tilak, K., N. Ranganayaki, K.K. Pal, R. De, A.K. Saxena, C.S. Nautiyal, S. Mittal, A.K. Tripathi and B.N. Johri. 2005. 'Diversity of plant growth and soil health supporting bacteria'. *Curr. Sci.* 89(1): 136–150.
- Vacheron, J., G. Desbrosses, M.L. Bouffaud, B. Touraine, Y. Moënne-Loccoz, D. Muller, L. Legendre, F. Wisniewski-Dyé and C. Prigent-Combaret. 2013. 'Plant growthpromoting rhizobacteria and root system functioning'. Frontiers Plant Sci. 17(4):356.
- Vafadar, F., R. Amooaghaie and M. Otroshy. 2013. 'Effects of plant-growth-promoting rhizobacteria and arbuscular mycorrhizal fungus on plant growth, stevioside, NPK, and chlorophyll content of *Stevia rebaudiana*'. *J. Plant Interact.* 9(1): 128-136.
- Vassilev, N., M. Vassileva and I. Nikolaeva. 2006. 'Simultaneous P-solubilizing and biocontrol activity of microorganisms:

potentials and future trends'. *Appl. Microbiol. Biotechnol.* 71(2): 137–144.

- Velmurugan, M., N. Chezhiyan and M. Jawaharlal. 2008. 'Influence of organic manures and inorganic fertilizers on cured rhizome yield and quality of turmeric (*Curcuma longa* L.) cv. BSR-2'. *Int. J. Agric. Sci.* 4(2): 142-145.
- Vessey, J.K. 2003. 'Plant growth promoting rhizobacteria as biofertilizers'. *Plant Soil*. 255(2): 571–586.
- Walker, V., C. Bertrand, F. Bellvert, Y. Moënne-Loccoz, R. Bally and G. Comte. 2001.' Host plant secondary metabolite profiling shows a complex, strain-dependent response of maize to plant growth-promoting rhizobacteria of the genus Azospirillum'. *NewPhytol.* 189(4): 494– 506.
- Wu, S.C., Z.H., Cao, Z.G., Li, K.C., Cheung and M.H. Wong. 2005. 'Effects of biofertilizer containing N-fixer, P and K solubilizers and AM fungi on maize growth: a greenhouse trial'. *Geoderma*. 125(1): 155–166.
- Yaxley, J.R., J.J. Ross, L.J. Sherriff and J.B. Reid. 2001. 'Gibberellin biosynthesis mutations and root development in pea'. *Plant Physiol.* 125(2): 627–633.
- Zahran, H.H. 2001. 'Rhizobia from wild legumes: diversity, taxonomy, ecology, nitrogen fixation and biotechnology'. *J. Biotechnol*. 91(2): 143–153.
- Zhao, J., L. Zhou and J. Wub. 2010. 'Promotion of Salvia miltiorrhiza hairy root growth and tanshinone production by polysaccharideprotein fractions of plant growthpromoting rhizobacterium Bacillus cereus'. Process Biochem. 45(9):1517–1522.