

The aim of this research is to compare indigestible internal markers acid insoluble ash (AIA) and acid detergent lignin (ADL) and total collection of faeces (TCF) for apparent digestibility estimation in Caspian horse. Analyses were carried out on wheat straw, alfalfa, barley and maize, for dry matter (DM), organic matter (OM), crude protein (CP), ether extract (EE), neutral detergent fiber (NDF) and acid detergent fiber (ADF). Using change over design including 4 ration diet, 4 period and each period was 12 days with 4 Caspian horse with 3-5 years age and reared in individual cages. The results digestibility of DM, OM, NDF, ADF did not show any significant differences among the ADL, AIA and total collection of faeces methods, but digestibility of CP and EE were significantly higher than the ADL and AIA methods. A weak correlation was found between total collection techniques and AIA, for crude fat (EE) and ADF, whereas there was a high correlation (R^2 =0.89) between AIA and total collection of faeces for the digestibility of crude protein. The results obtained in this study show that there were no significant difference between internal markers (acid-insoluble ash and acid detergent lignin) and total collection techniques of faeces for estimation apparent digestibility of nutrients in Caspian horses.

KEY WORDS ADL, AIA, Caspian horse, digestibility, internal markers.

INTRODUCTION

Caspian horse is ancient breed of small horse which has been rediscovered in the north of Iran, the Caspian Sea bank. A few of this horses are still at the farms and forests in the Northern provinces of Iran. This horse -also named shortsnout- is mainly used by the villagers as a means of transportation. Caspian horse has the features of a normal horse and like Arabian horse, comes in different sizes. Between the years 1965 and 1998, approximately 700 purebred Caspian horses were registered in Iran, Britain, Australia, New Zealand and the United States and only a few are in Japan, France, Brussels, Norway and Sweden (Firouz, 1972; Dalton, 1999). Digestibility in horses is affected by quality of forage. Horses act like ruminants in response to a decrease in forage quality (increase or decrease the amount of fiber, crude protein) and reduce feed intake (Dulphy *et al.* 1997). Research has shown that the ability of horses in forage consumption varies in different species (Martin-Rosset *et al.* 1996). Different method have been used to evaluate the digestibility coefficients. Total collection of faeces (TCF) is one of the most accurate direct procedures to determine apparent digestibility in horses (Schurg, 1981; Bergero *et al.* 2009). Although considered the most accurate, this procedure is labor-intensive and time-consuming for evaluating a wide range of feed sam-

ples and requires a large number of animals. In addition, animals should be confined in stalls, considering that being surrounded will be accepted by horses for a short period and training is necessary for horses fed with ration containing high amounts of energy (Frape et al. 1982). Other disadvantage of keeping the animal trapped includes the potential impact on animal metabolism (Bowers et al. 1993). These problems led to separation from the animal's normal behavior. Accurate measurement of food intake and fecal collection is a tough work (Sales and Janssens, 2003). Martin-Rosset et al. (1996) recommended a 14-day adaptation period after 6-days of collection of faeces, whereas the Kentucky Equine Research Center (USA) has collected the faeces over a period of 5 days after adaptation for 21 days (Pagan, 1998). Digestibility coefficients can be measured indirectly by markers. Various indigestible markers include polyethylene (Hertel et al. 1970), chromium oxide (Cr₂O₃) (Hintz et al. 1971), acid detergent lignin (ADL) (Varloud et al. 2004) and acid-insoluble ash (AIA) (Varloud et al. 2004) have been used to determine the digestibility of nutrients in different parts of gastrointestinal tract of horses. By the end of 19th century, lignin was considered as a potential internal marker for the estimation of digestibility (Kotb and Luckey, 1972). Because no specific enzymes exist for degradation of lignin in mammals or in anaerobic bacteria (Van Soest, 1956), different results have been reported by researchers when using ADL for the estimation of digestibility (Bergero et al. 2009; Miraglia et al. 1992; Varloud et al. 2004).

AIA is the most frequent internal marker to determine apparent digestibility coefficients in horses (Araujo et al. 2000a; Araujo et al. 2000b; Miraglia et al. 1992; Schurg, 1981) and sheep (Van Keulen and Young, 1977). Frape et al. (1982) reported that DM digestibility in horses and ponies obtained by AIA was overestimated. Block et al. (1981) reported that digestibility was underestimated when using AIA as a natural marker. However, using this method is difficult for grazing animals. When diet contains high forage, estimation of digestibility using total collection of faeces showed similar results. Huhtanen et al. (1994) found that AIA was the best method to predict the digestibility of DM. One of the advantages AIA compared to other markers is simplicity of analysis and it does not need special equipment. Bergero et al. (2009) found no difference between AIA in feed and faeces and digestibility of dry matter organic matter (OM) and DM in two methods. Santos et al. (2005) reported that when using lignin or 2 N-HCl AIA as internal marker, apparent digestibility coefficients of nutrients were similar.

The aim of the present study is to determine apparent digestibility of nutrients in Caspian horse by TCF, AIA and ALA methods.

MATERIALS AND METHODS

This study was conducted at Tehran Agricultural and Natural Resources Research Center-Khojeyr Station, Iran, Using change over design including 4 ration diets, 4 period and each periods was 12 days with 4 Caspian horse with 3-5 years age and reared in individual stalls. The 4 rations varied in nutritional quality were designated (including: diet 1: alfalfa, diet 2: alfalfa+wheat straw, diet 3: alfalfa+wheat straw+maize, diet 4: alfalfa+wheat straw+maize+barley, see Table 1 for chemical composition of ingredients of diets). The ration was formulated to meet the energy and protein requirement. Feed was offered in equal amounts at 08:00 and 16:00. The experiment (12 days) comprised a 6day period for adaptation of the animals to the diets and experimental conditions followed by 6 days of collection of samples of faeces used for subsequent feed intake and apparent digestibility estimations. During the study, daily total faecal output and feed intake were recorded individually. The AIA content of the feed and the excreta were determined using the procedure of Van Keulen and Young (1977). The ADL was determined according to the method of Van Soest (1965).

Statistical analysis

The data were analyzed with the PROC GLM of SAS (SAS, 2002). Data were analyzed using the model:

 $Y_{ijkl} = \mu + \tau_i + \beta_k + SUB \ (\beta)_{jk} + t_l + \varepsilon_{ijkl}$

Where:

$$\begin{split} Y_{ijkl}: & \text{observation for animal i receiving diet j in period l.} \\ \mu: & \text{overall mean.} \\ \tau_i: & \text{effect of treatment.} \\ \beta_k: & \text{effect of treatment order.} \\ & \text{SUB } (\beta)_{jk}: & \text{random effect.} \\ & t_i: & \text{effect of period.} \\ & \epsilon_{ijkl}: & \text{residual effect.} \end{split}$$

Differences among means with (P<0.05) were accepted as representing statistically significant differences.

RESULTS AND DISCUSSION

Significant differences were observed in evaluation of apparent digestibility of DM, OM and crude fat (EE) among the three methods of TCF, ADL and AIA procedures in alfalfa diet (P<0.05; Table 2). However, the value of TCF was lower than the other two methods. crude protein (CP), ADF and NDF digestibility showed a significant decrease using TCF and ADL methods, compared to AIA techniques (P<0.05).

Nutrient (%)	Alfalfa	Wheat straw	Barley	Maize
Dry matter (DM)	94.00	92.2	94.0	93.0
Organic matter (OM)	89.4	87.5	91.6	90.9
Crude protein (CP)	17.3	1.83	15.6	15.0
Ether extract (EE)	2.5	1.4	2.6	2.7
Acid detergent fiber (ADF)	35.0	50.5	28.0	32.2
Neutral detergent fiber (NDF)	51.0	73.0	40.5	46.2
Acid detergent lignin (ADL)	7.8	9.8	2.1	5.1
Acid-insoluble ash (AIA)	3.8	2.98	0.83	1.8

Table 2 Percentage of apparent digestibility of diets with different methods

Nutrient	TCF	AIA	ADL	SE
Diet 1: (alfalfa)				
Dry matter (DM)	53.83°	82.27 ^a	63.99 ^b	2.9
Organic matter (OM)	53.76°	82.23ª	63.97 ^b	2.8
Crude protein (CP)	67.89 ^b	84.94 ^a	64.69 ^b	3.42
Ether extract (EE)	63.17°	68.75 ^b	75.51ª	3.70
Neutral detergent fiber (ADF)	37.31 ^b	76.71ª	41.18 ^b	4.04
Acid detergent fiber (NDF)	43.57 ^b	78.57 ^a	58.34 ^b	2.7
Diet 2: (alfalfa+ wheat straw)				
Dry matter (DM)	61.62 ^a	52.77 ^b	59.45ª	2.29
Organic matter (OM)	62.16 ^a	52.32 ^b	59.95ª	2.26
Crude protein (CP)	34.43°	57.54 ^b	70.80 ^a	3.02
Ether extract (EE)	47.00 ^a	30.15 ^b	58.29ª	4.2
Neutral detergent fiber (ADF)	64.46 ^a	61.76 ^b	67.23 ^a	2.16
Acid detergent fiber (NDF)	67.15 ^a	62.98 ^b	67.99 ^a	1.61
Diet 3: (alfalfa+wheat straw+maize)				
Dry matter (DM)	76.15 ^b	78.68 ^b	85.57ª	2.56
Organic matter (OM)	80.71ª	79.08 ^a	74.32 ^b	2.14
Crude protein (CP)	86.50 ^b	88.25 ^b	94.14 ^a	1.19
Ether extract (EE)	70.04 ^a	72.57 ^a	49.12 ^b	4.88
Neutral detergent fiber (ADF)	71.54 ^b	73.87 ^b	79.27 ^a	2.56
Acid detergent fiber (NDF)	69.90 ^a	67.68 ^a	57.45 ^b	3.16
Diet 4: (alfalfa+wheat straw+maize+barley)				
Dry matter (DM)	77.67 ^a	58.84 ^b	87.33 ^a	3.39
Organic matter (OM)	73.48 ^b	55.65 ^c	89.31ª	2.17
Crude protein (CP)	84.100 ^b	90.37 ^a	87.06a ^b	1.00
Ether extract (EE)	45.90 ^b	75.77 ^a	81.66ª	2.18
Neutral detergent fiber (NDF)	77.00a ^b	63.17 ^b	78.59ª	3.31
Acid detergent fiber (ADF)	83.60 ^b	64.54 ^c	92.92ª	2.33

The means within the same row with at least one common letter, do not have significant difference (P>0.05).

TCF: total collection of faeces; AIA: acid insoluble ash and ADL: acid detergent lignin.

SD: standard deviation.

Apparent digestibility coefficients of all parameters calculated using AIA were higher than TCF and ADL, except for crude protein. Nutrient digestibility with internal markers was lower in diet 2 (alfalfa+straw) than the alfalfa alone (diet 1).

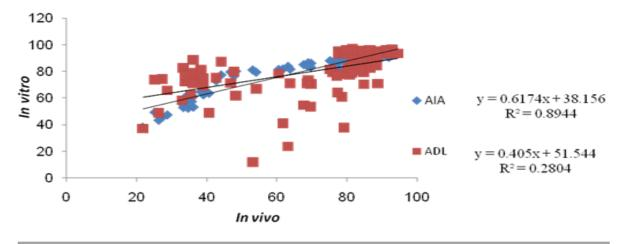
But the digestibility value by TCF was more than the diet 2. The apparent digestibility coefficients of the nutrients in diet 3 and diet 4 with TCF were higher than diet 1 (Table 2).

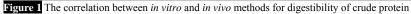
The correlation between *in vitro* and *in vivo* methods for digestibility of CP, EE and ADF are shown in Figures 1 to 3. Weak correlations were derived between the use of AIA as marker and total collection of faeces for EE and ADF (Figure 2 and 3).

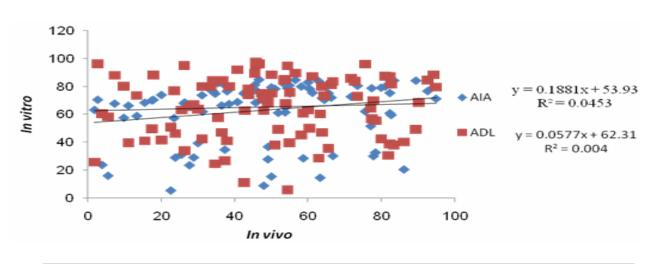
There was a high correlation ($R^2=0.89$) between AIA and total collection of faeces for the digestibility of crude protein (Figure 2).

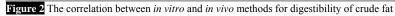
No significant differences were observed for the digestibility of DM, OM, ADF and NDF among the ADL, AIA and total collection of faeces methods (P>0.05). However, the digestibility of CP and EE in the collection of faeces were significantly higher than the ADL and AIA methods (P<0.05; Table 3).

In this study, 4 rations offered to the animals because concentrate feed may cause digestive disturbances if given alone to animal, and their digestibility is often determined by giving them in combination with forage of known digestibility (McDonald *et al.* 2010).









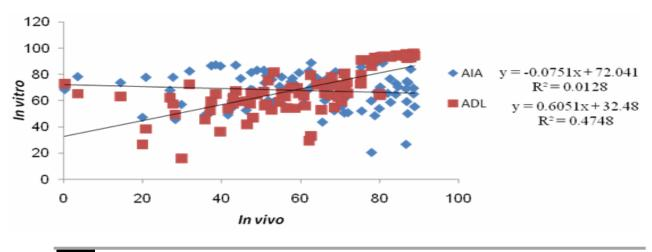


Figure 3 The correlation between in vitro and in vivo methods for digestibility of crude ADF

Correlation between the ADL and total collection of faeces confirmed the results reported by Miraglia *et al.* (1992), indicating low correlation between the ADL and total collection of faeces for estimation digestibility of nutrients. They related the cause of this correlation to incomplete recovering of lignin from faeces.

 Table 3
 A comparison of apparent digestibility of nutrient as determined by total collection of faces, acid insoluble ash, lignin methods

Nutrient	TCF ^a	AIA ^b	ADL ^c
Dry matter (DM)	66.32 ^a	67.77^{a}	74.08 ^a
Organic matter (OM)	64.03 ^a	67.53ª	71.89 ^a
Crude protein (CP)	68.23 ^a	80.28 ^b	79.17 ^b
Ether extract (EE)	51.94ª	63.68 ^b	64.40 ^b
Neutral detergent fiber (NDF)	60.21 ^a	67.30 ^a	69.17 ^a
Acid detergent fiber (ADF)	62.70 ^a	70.10^{a}	65.18 ^a

The means within the same row with at least one common letter, do not have significant difference (P>0.05).

TCF: total collection of faeces; AIA: acid insoluble ash and ADL: acid detergent lignin.

The ADL due improper recovering of manure cannot be a good marker for determinations of digestibility. This difference is due to partial digestion of lignin caused by bacteria, and herbal source of lignin cause incomplete recovery of lignin. But this effect has not been studied in horses (Goachet et al. 2009). AIA as internal marker is used in numerous studies. The important benefit of AIA is simple measurement and lack of need for expensive equipment (Bergero et al. 2009). The present study revealed that the highest correlations were obtained by the use of AIA as marker for determination of digestibility of crude protein (CP) relative to crude fat and ADF. In a number of experiments the positive correlations have been attributed to increased recovery of AIA in faeces. In the study of Bergero et al. (2009) on horses, no significant differences were observed between two methods of analysis for digestibility of DM and OM (P<0.05). Santos et al. (2005) reported no significant differences between two methods lignin and 2 N-HCl AIA as markers for estimation apparent digestibility coefficients of nutrients. Miraglia et al. (1992) reported high correlation between AIA and total collection of faeces for CP, ADF and EE, which were 0.84, 0.85 and 0.98, respectively. They concluded that AIA is suitable internal marker for estimation of digestibility in horses. However, the other researchers reported different DM digestibility (Cuddeford and Hughes, 1990; Miraglia et al. 1992; Parkins et al. 1982). This indicates a high correlation between AIA and TCF. The high correlation between two methods show that coefficients calculated for digestibility are accurate and reliable.

The period of collection of faeces affect the digestibility coefficients of nutrients. In this study a period of 6 days was considered for collection of faeces. Hintz and Loy (1966) did not found differences in DM or crude protein (CP) digestibility coefficients between the period of 3 and 7 days for faeces collection. Goachet *et al.* (2009) recommended 3 days of collection of faeces to determine apparent digestibility of DM, OM and fibre fractions. However, the

period of 4 days of collection will be enough to study digestibility of crude fat (Hintz and Loy, 1966). In the horses fed with concentrate rations, gross energy (GE) and nitrogen digestibility coefficients when the faeces were collected 4 days (sample selection), were similar compared to Partial collection of faeces over 7 days when 4 N-HCl AIA was used as marker (Sutton *et al.* 1977). The estimation of digestibility coefficients of DM, OM and fibre with Rectal sampling of faeces for 3 days were 0.90 at 3 days and 0.86 at both 4 and 5 days by lignin as marker (Goachet *et al.* 2009). AIA is not a discrete chemical entity; however it has high the recovery in faeces (Ordakowski *et al.* 2001). High recovery of exogenous sources such as kaolin and saliva contamination by AIA, increase rate of recovery AIA in faeces.

CONCLUSION

The results obtained in this study show that no significant difference was observed between internal markers (AIA and ADL) and techniques of total collection of faeces for estimation of apparent digestibility of nutrients in Caspian horses. However, AIA has proven to be a suitable marker for determining the digestibility of Caspian horses diets compared to ADL. A positive correlation was observed between the TCF and AIA.

ACKNOWLEDGEMENT

The authors would like to thank Majid Afshar and Tehran Agricultural and Natural Resources Research Center-Khojeyr Station staff. This work has been carried out with financial support from Gorgan University Agricultural Sciences and Natural Resources, Iran.

REFERENCES

- Araujo K.V., Lima J.A.D.F., Fialho E.T. and Miyagi E.S. (2000a). Comparison among the internal markers and the total collection method in the determination of the forage nutrients digestibilities in equine. *Rev. Br. Zootec.* 29, 745-751.
- Araujo K.V., Lima J.A.D.F., Fialho E.T. and Miyagi E.S. (2000b). Comparison of internal indicators with the total collection method to determine the nutrient digestibility of mixed diets in equine. *Cien. Agrotec.* 24, 1041-1048.
- Bergero D., Préfontaine C., Miraglia N. and Peiretti P.G. (2009). A comparison between the 2 N and 4 N-HCl acid-insoluble ash methods for digestibility trials in horses. *Animal.* 3, 1728-1732.
- Block E., Kilmer L.H. and muller L.D. (1981). Acid insoluble ash as a marker of digestibility for sheep fed corn plants or hay and for lactating dairy cattle fed hay *ad libitum*. J. Anim. Sci. 52, 1164-1169.

- Bowers C.L., Friend T.H., Grissom K.K. and Lay D.C. (1993). Confinement of lambs (*Ovisaries*) in metabolism stalls increased adrenal function, thyroxine and motivation for movement. *Appl. Anim. Behav. Sci.* 36, 149-158.
- Cuddeford D. and Hughes D. (1990). A comparison between chromium-mordanted hay and acid-insoluble ash to determine apparent digestibility of a chaffed, molassed hay / straw mix-ture. *Equine. Vet. J.* **22**, 122-125.
- Dalton B. (1999). The Caspian Horse. Horseshoe Publications, London, UK.
- Dulphy J.P., Martin-Rosset W., Dubroeucq H., Ballet J.M., Detour A. and Jailler M. (1997). Compared feeding patterns in *ad libitum* intake of dry forages by horses and sheep. *Livest. Prod. Sci.* 52, 49-56.
- Firouz L. (1972). The Caspian Miniature Horse of Iran. Privately Published, Northborough, Massachusetts.
- Frape D.L., Tuck M.G., Sutcliffe N.H. and Jones D.B. (1982). The use of inert markers in the measurement of the digestibility of cubed concentrates and of hay given in several proportions to the pony, horse and white rhinoceros (*Dicerossimus*). *Comp. Biochem. Physiol.* **72**, 77-83.
- Goachet A.G., Philippeau C., Varloud M. and Julliand V. (2009). Adaptations to standard approaches for measuring total tractapparent digestibility and gastro-intestinal retention time in horses in training. *Anim. Feed Sci. Technol.* **152**, 141-151.
- Hertel J., Altmann H.J. and Drepper K. (1970). Ernährungs physiologische untersuchungen beim pferd. II. Rohnährstof funtersuchungen im magen-darm-trakt von schlachtpferden. J. Anim. Physiol. Anim. Nutr. 26, 169-174.
- Hintz H.F. and Loy R.G. (1966). Effects of pelleting on the nutritive value of horse rations. J. Anim. Sci. 25, 1059-1962.
- Hintz H.F., Hogue D.E., Walker E.F., Lowe J.E. and Schryver H.F. (1971). Apparent digestion in various segments of the digestive tract of ponies fed diets with varying roughage-grain ratios. J. Anim. Sci. 32, 245-248.
- Huhtanen P., Kaustell K. and Jaskkola S. (1994). The use of internal markers to predict total digestibility and duodenal flow of nutrients in cattle given six different diets. *Anim. Feed Sci Technol.* 48, 211-227.
- Kotb A.R. and Luckey T.D. (1972). Markers in nutrition. *Nutr. Abstr. Rev.* **42**, 813-845.
- Martin-Rosset W., Andrieu J. and Jestin M. (1996). Prediction of the organic matter digestibility (OMD) of forages in horses from the chemical composition.Pp. 4 in 47th Proc. European Assoc. Anim. Prod. Meet. Lillehammer, Norway.

- McDonald P., Edwards R.A., Greenhalgh J.F.D., Morgan C.A., Sinclair L.A. and Wilkison R.G. (2010). Animal Nutrition. London, UK.
- Miraglia N., Poncet C. and Martin-Rosset W. (1992). Effect of feeding level, physiological state and breed on the rate of passage of particulate matter through the gastrointestinal tract of the horse. *Ann. Zootech.* **41**, 69-75.
- Ordakowski A.L., Kronfeld D.S., Holland J.L., Hargreaves B.J., Gay L.S. and Harris P.A. (2001). Alkanes as internal markers to estimate digestibility of hay or hay plus concentrate diets in horses. J. Anim. Sci. 79, 1516-1522.
- Pagan J.D. (1998). Nutrient digestibility in horses. Pp. 77-84 in Advancesin Equine Nutrition. J.D. Pagan, Ed. Nottingham University Press, Nottingham, UK.
- Parkins J.J., Snow D.H. and Adams S. (1982). The apparent digestibility of 'complete diet' cubes given to thoroughbred horses and the use of chromic oxide as an inert faecal marker. *Br. Vet. J.* **138**, 350-355.
- Sales J. and Janssens G.P.J. (2003). Acid-insoluble ash as a marker in digestibility studies: a review. J. Anim. Feed Sci. 12, 383-401.
- Santos A.S., Abreau J.M. and Dias-da-Silva A. (2005). Apparent digestibility of mixed diets in horses determined by acidinsoluble ash and acid detergent lignin as internal markers. *Pferdeheilkunde*. 21, 51-52.
- SAS Institute. (2002). SAS[®]/STAT Software, Release 9.1. SAS Institute, Inc., Cary, NC. USA.
- Schurg W.A. (1981). Compilation of data evaluating various techniques for determining digestion of equine rations. Pp. 1-2 in Proc. 7th Equine. Nutr. Physiol. Soc. Symp. Warrenton, Virginia, USA.
- Sutton E.I., Bowland J.P. and McCarthy J.F. (1977). Studies with horses comparing 4 N-HCl insoluble ash as an index material with total fecal collection in the determination of apparent digestibilities. *Canadian J. Anim. Sci.* 57, 543-549.
- Van Keulen J. and Young B.A. (1977). Evaluation of acidinsoluble ash as a natural marker in ruminant digestibility studies. J. Anim. Sci. 44, 282-287.
- Van Soest P.J. (1965). Use of detergents in analyses of fibrous feeds. II. A rapid method for the determination of fiber and lignin. J. Assoc.Offic. Agric. Chem. 46, 829-835.
- Varloud M., deFombelle A., Goachet A.G., Drogou C. and Julliand V. (2004). Partial and total apparent digestibility of dietary carbohydrates in horses as affected by the diet. *Anim. Sci.* 79, 61-72.