

Catalyst-free synthesis of functionalized chromenes using 2-hydroxyacetophenone

Narges Ghasemi^{*a}, Parvaneh Firoozi-Khanghah^b and Narjes Haerizadeh^b

^aNational Petrochemical Company (NPC), petrochemical Research and Technology Company, Arak Center, Iran ^bDepartment of Chemistry, Tarbiat Modares University, Tehran. Iran

Received: September 2020; Revised: September 2020; Accepted: October 2020

Abstract: An efficient synthesis of chromene derivatives *via* reaction of 2-aminoacetophenone, dimethylcarbonate, with Meldrum's acid and ketones or aldehydes is described.

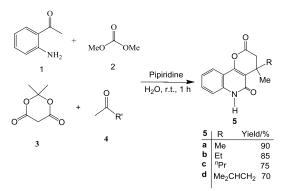
Keywords: Dimethylcarbonate; Proline; Aqueous media; Meldrum's acid; 2-aminoacetophenone.

Introduction

Natural products containing chromene structure represent an important class of compounds [1-4]. The bicyclic ring system of chromenes has inspired a number of different synthetic approaches [5,6]. Also, substituted 4*H*-chromenes are a new set of anticancer compounds [7]. For these reasons, their synthesis is very importance to organic chemists and many studies have been reported on the synthesis of the chromene ring system [8,9]. Consequently, a number of synthetic strategies for the construction of pyrano[3,2c]chromene derivatives have been reported [10]. Some of the reported procedures require long reaction times, multi-step reactions and complex synthetic pathways, afford products with only modest yields [11-13]. Therefore, the development of more effective methods for their preparation is still necessary.

Results and discussion

As part of our current studies [14-16] on the development of new routes to heterocyclic systems, we now report an efficient method to prepare functionalized chromenes. Thus the reaction of 2-aminoacetophenone 1, dimethyl carbonate 2 with Meldrum's acid 3 and ketones 4 in the presence of piperidine at room temperature led to chromenes 5 in good yields (Scheme 1).



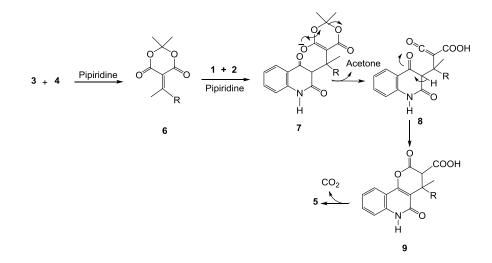
Scheme 1. Reaction of 2-aminoacetophenone with Meldrum's acid and ketones in the presence of piperidine at rt.

^{*}Corresponding author: Tel: 0098-8633677201-9; Fax: 0098-

^{8633677203,} E-mail: naghasemi16@gmail.com

Structures of compounds **5a–5d** were assigned by IR, ¹H NMR, ¹³C NMR and mass spectral data. The ¹H NMR spectrum of **5a** showed two singlets arising from methyl and methylene protons, along with the aromatic protons. The ¹H NMR spectrum of **5b-5e** exhibited a characteristic AB system for the CH₂ moiety. The carbonyl group resonances in the ¹³C NMR spectrum of **5a** appear at 159.5 and 164.8 ppm. The mass spectrum of **5a** displayed the molecular ion peak at m/z = 244.

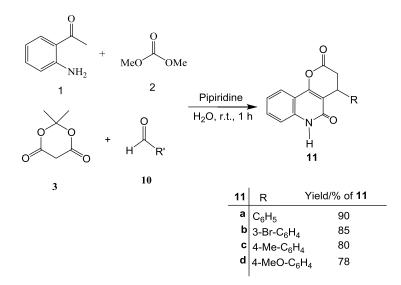
A tentative mechanism for this transformation is proposed in Scheme 2. It is conceivable that the initial event is the formation of 5 which undergoes Knoevenagel condensation with Meldrum's acid. This intermediate is subsequently attacked by compounds that are generated from the reaction of 2aminoacetophenon 1 and dimethylcarbonate 2 to generate 7. Intermediate 7 first loses acetone to give ketene 8, which undergoes cyclization and decarboxylation to produce 5.



Scheme 2. Proposed mechanism for the reaction of 4-hydroxycoumarin with Meldrum's acid and ketones in the presence of piperidine.

The reaction of 2-aminoacetophenone 1, dimethylcarbonate 2 with Meldrum's acid 3 and

benzaldehydes 10 in water led to chromene derivatives 11 in good yields (Scheme 3).



Scheme 3. The reaction of 2-aminoacetophenone with Meldrum's acid and benzaldehydes

Structures of compounds **11a–d** were assigned by IR, ¹H NMR, ¹³C NMR and mass spectral data. For example, the ¹H NMR spectrum of **11a** exhibited a characteristic ABM system for the CH₂-CH moiety. The resonances of the carbonyl groups in the ¹³C NMR spectrum of **11a** appear at 161.2 and 164.7 ppm. The mass spectrum of **11a** displayed the molecular ion peak at m/z = 292. The ¹H and ¹³C NMR spectra of **11b-d** are similar to those of **11a** except for the benzene moieties, which show characteristic signals in the appropriate regions of the spectra.

Conclusion

In conclusion, we have described a convenient route to 4-aryl-3,4-dihydro-2H,5H-pyrano[3,2-c]chromene-2.5-diones or 4-alkyl-4-methyl-3,4-dihydro-2H,5Hpyrano[3,2-c]chromene-2,5-dione from 4hydroxycoumarin, Meldrum's acid, and benzaldehydes or ketones. The functionalized chromenes reported in this work may be considered as potentially useful synthetic intermediates because they possess atoms with different oxidation states. The advantage of the present procedure is that the reaction is performed under neutral conditions by simple mixing of the starting materials. The simplicity of the present procedure makes it an interesting alternative to other approaches.

Material and methods

Mp: *Electrothermal-9100* apparatus; uncorrected. IR Spectra: *Shimadzu IR-460* spectrometer. ¹H- and ¹³C-NMR spectra: Bruker DRX-500 AVANCE instrument; in CDCl₃ at 500.1 and 125.7 MHz, resp.; \Box in ppm, *J* in Hz. EI-MS (70 eV): Finnigan-MAT-8430 mass spectrometer, in *m/z*. Elemental analyses (C, H, N) were performed with a Heraeus CHN-O-Rapid analyzer. All chemicals were used as-received from the appropriate suppliers.

General procedure

To a stirred solution of Meldrum's acid (0.29 g, 2 mmol) and methyl ketones as a solvent was added pipyridine (0.84 g, 2 mmol). The reaction mixture was stirred for 4 hours. After completion of the reaction (monitored by TLC), was added 4-hydroxycoumarin (0.32 g, 2 mmol). The reaction mixture was stirred for 12 h. The solvent was removed under reduced pressure, and the residue was purified by column chromatography (SiO₂; hexane/AcOEt) to afford **5**.

4,4-Dimethyl-3,4-dihydro-2H,5H-pyrano[3,2c]chromene-2,5-dione (5a)

White powder, yield: 0.47 g (97%), m.p. 128-131°C. IR (KBr) (v_{max}/cm^{-1}): 1794, 1712, 1626, 1358 cm⁻¹. ¹H NMR: 1.98 (s, 6 H, 2 Me), 3.23 (s, 2 H, CH₂), 7.80 (t, ³*J* = 8.1 Hz, 1 H, CH), 7.81 (d, ³*J* = 7.6 Hz, 1 H, CH), 8.06 (td, ³*J* = 8.56 Hz, ⁴*J* = 1.15 Hz, 1 H, 1 CH), 7.81 (d, ³*J* = 7.8 Hz, 1 H, CH). ¹³C NMR: 26.5 (2 Me), 33.8 (C), 44.3 (CH₂), 111.1 (C), 114.0 (C), 116.4 (CH), 123.1 (CH), 124.4 (CH), 132.6 (CH), 152.7 (C), 156.0 (C), 159.5 (C=O), 164.8 (C=O). EI-MS: 245 (M⁺+1, 95), 244 (M⁺, 85), 229 (65), 216 (45), 201 (100), 121 (50), 92 (40). Anal. Calcd for C₁₄H₁₂O₄ (244.24): C 68.85, H 4.95%. Found: C 68.10, H 5.01%.

4-Ethyl-4-methyl-3,4-dihydro-2H,5H-pyrano[3,2c]chromene-2,5-dione (5b)

White powder, yield: 0.45 g (87%), m.p. 100-103 °C. IR (KBr) (v_{max} /cm⁻¹): 1796, 1716, 1624, 1377 cm⁻¹. ¹H NMR: 1.33 (t, ${}^{3}J = 7.5$ Hz, 3 H, Me), 1.92 (s, 3 H, Me), 2.06 (dq, ${}^{2}J = 6.7$ Hz, ${}^{3}J = 7.4$ Hz, 1 H, CH), 2.56 $(dq, {}^{2}J = 6.7 Hz, {}^{3}J = 7.4 Hz, 1 H, CH), 3.07 (d, {}^{2}J =$ 15.9 Hz, 1 H, CH), 3.30 (d, ${}^{2}J = 15.9$ Hz, 1 H, CH), 7.74-7.77 (m, 2 H, 2 CH), 8.02 (td, ${}^{3}J = 7.35$ Hz, ${}^{4}J =$ 1.55 Hz, 1 H, 1 CH), 8.26 (dd, ${}^{3}J = 8.1$ Hz, ${}^{4}J = 1.45$ Hz, 1 H, CH).¹³C NMR: 8.90 (Me), 25.3 (Me), 31.7 (CH₂), 37.6 (C), 40.9 (CH₂), 109.6 (C), 113.6 (C), 116.3 (CH), 122.9 (CH), 124.3 (CH), 132.6 (CH), 152.7 (C), 156.8 (C), 159.5 (C=O), 165.3 (C=O). EI-MS: 259 (M⁺+1, 95), 258 (M⁺, 85), 243 (74), 230 (42), 215 (100), 121 (44), 92 (42). Anal. Calcd for $C_{15}H_{14}O_4$ (258.27): C 69.76, H 5.46%. Found: C 69.22, H 5.40%.

4-Methyl-4-propyl-3,4-dihydro-2H,5H-pyrano[3,2c]chromene-2,5-dione (5c)

White powder, yield: 0.42 g (87%), m.p. 87-93 °C. IR (KBr) (v_{max} /cm⁻¹): 1794, 1710, 1622, 1358 cm⁻¹. ¹H NMR: 1.36 (t, ${}^{3}J = 7.3$ Hz, 3 H, Me), 1.64-1.79 (m, 2 H, CH₂), 1.95 (s, 3 H, Me), 2.01 (dt, ${}^{2}J = 4.4$ Hz, ${}^{3}J =$ 12.8 Hz, 1 H, CH), 2.48 (dt, ${}^{2}J = 4.4$ Hz, ${}^{3}J = 12.8$ Hz, 1 H, CH), 3.09 (d, ${}^{2}J = 15.9$ Hz, 1 H, CH), 3.31 (d, ${}^{2}J =$ 15.9 Hz, 1 H, CH), 7.75-7.78 (m, 2 H, 2 CH), 8.02 (td, ${}^{3}J = 8.8$ Hz, ${}^{4}J = 1.4$ Hz, 1 H, 1 CH), 8.27 (dd, ${}^{3}J = 8.0$ Hz, ${}^{4}J = 1.2$ Hz, 1 H, CH). ${}^{13}C$ NMR: 14.3 (Me), 17.9 (Me), 25.7 (CH₂), 37.4 (C), 41.4 (CH₂), 41.5 (CH₂), 109.9 (C), 113.6 (C), 116.4 (CH), 123.0 (CH), 124.3 (CH), 132.5 (CH), 152.7 (C), 156.6 (C), 159.5 (C=O), 165.2 (C=O). EI-MS: 273 (M⁺+1, 95), 272 (M⁺, 85), 257 (65), 244 (58), 229 (100), 121 (60), 92 (42). Anal. Calcd for C₁₆H₁₆O₄ (272.30): C 70.58, H 5.92%. Found: C 69.22, H 5.59%.

4-Isobutyl-4-methyl-3,4-dihydro-2H,5H-pyrano[3,2c]chromene-2,5-dione (5d)

White powder, yield: 0.37 g (65%), m.p. 107-108°C. IR (KBr) (v_{max}/cm^{-1}) : 1797, 1710, 1620, 1359 cm⁻¹. ¹H NMR: 0.93 (d, ${}^{3}J = 6.6$ Hz, 3 H, Me), 0.97 (d, ${}^{3}J = 6.6$ Hz, 3 H, Me), 1.56 (s, 3 H, Me), 1.59 (dd, ${}^{2}J = 5.3$ Hz, ${}^{3}J = 14.4$ Hz, 1 H, CH), 1.70-1.75 (m, 1 H, CH), 2.04 $(dd, {}^{2}J = 5.3 Hz, {}^{3}J = 14.4 Hz, 1 H, CH), 2.69 (d, {}^{2}J =$ 15.9 Hz, 1 H, CH), 2.96 (d, ${}^{2}J = 15.8$ Hz, 1 H, CH), 7.35-7.38 (m, 2 H, 2 CH), 7.62 (td, ${}^{3}J = 7.37$ Hz, ${}^{4}J =$ 1.5 Hz, 1 H, 1 CH), 7.89 (dd, ${}^{3}J = 7.9$ Hz, ${}^{4}J = 1.5$ Hz, 1 H, CH). ¹³C NMR: 24.7 (Me), 25.3 (CH), 25.6 (Me), 26.7 (Me), 37.9 (C), 42.4 (CH₂), 47.7 (CH₂), 111.2 (C), 114.0 (C), 116.9 (CH), 123.5 (CH), 124.7 (CH), 133.0 (CH), 153.1 (C), 156.7 (C), 160.1 (C=O), 165.7 (C=O). EI-MS: 287 (M⁺+1, 80), 244 (M⁺, 68), 272 (65), 259 (45), 244 (100), 121 (50), 92 (30). Anal. Calcd for C₁₇H₁₈O₄ (286.32): C 71.31, H 6.34%. Found: C 71.0, H 6.22%.

Preparation of chromene derivatives (11): *General procedure*

To a stirred solution of benzaldehyde (0.21 g, 2 mmol) and Meldrum's acid (0.29 g, 2 mmol) in water was added the mixture of 2-aminoacetophenon and dimethylcarbnonate (2 mmol). The reaction mixture was stirred at reflux for 40 min. After completion of the reaction (monitored by TLC), the precipitate was collected by filtration and washed by cold 50% aqueous EtOH (5 mL) to afford **11**.

4-Phenyl-3,4-dihydro-2H,5H-pyrano[3,2c]chromene-2,5-dione (10a):

White powder, yield: 0.55 g (94%), m.p. 69-171°C. IR (KBr) (v_{max}/cm^{-1}): 1788, 1707, 1630, 1104 cm⁻¹. ¹H NMR: 3.15 (dd, ${}^{2}J = 16.2$ Hz, ${}^{3}J = 1.7$ Hz, 1 H, CH), 3.21 (dd, ${}^{2}J = 16.2$ Hz, ${}^{3}J = 7.6$ Hz, 1 H, CH), 4.54 $(dd, {}^{3}J = 7.6 \text{ Hz}, {}^{3}J = 1.7 \text{ Hz}, 1 \text{ H}, \text{CH}), 7.26-7-29 \text{ (m,})$ 3 H, 3 CH), 7.31 (d, ${}^{3}J = 6.8$ Hz,1 H, CH), 7.32 (d, ${}^{3}J$ = 6.9 Hz, 1 H, CH), 7.36-7-39 (m, 2 H, 2 CH), 7.62 (t, ${}^{3}J = 7.3$ Hz, 1 H, CH), 7.92 (dd, ${}^{3}J = 8.2$ Hz, ${}^{4}J = 1.6$ Hz, 1 H, CH). ¹³C NMR: 36.3 (CH₂), 36.4 (CH), 106.8 (C), 113.9 (C), 117.3 (CH), 123.2 (CH), 125.1 (CH), 127.1 (2 CH), 128.5 (CH), 129.7 (2 CH), 133.4 (CH), 139.8 (C), 153.6 (C), 157.7 (C), 161.2 (C=O), 164.7 (C=O). EI-MS: 292 (M⁺, 8), 264 (5), 249 (5), 111 (18), 95 (18), 85 (30), 71 (58), 57 (100), 43 (94). Anal. Calcd for C₁₈H₁₂O₄ (292.29): C 73.97, H 4.14%. Found: C 73.70, H 4.31.

4-(3-Bromophenyl)-3,4-dihydro-2H,5H-pyrano[3,2c]chromene-2,5-dione (10b):

White powder, yield: 0.68 g (92%), m.p. 170-172°C. IR (KBr) (v_{max} /cm⁻¹): 1736, 1692, 1449, 1109 cm⁻¹. ¹H NMR: 3.13 (dd, ²*J* = 16.2 Hz, ³*J* = 1.6 Hz, 1 H, CH),

3.21 (dd, ${}^{2}J$ = 16.2 Hz, ${}^{3}J$ = 7.7 Hz, 1 H, CH), 4.54 (dd, ${}^{2}J$ = 7.7 Hz, ${}^{3}J$ = 1.6 Hz, 1 H, CH), 7.16-7-22 (m, 2 H, 2 CH), 7.38-7.42 (m, 4 H, 4 CH), 7.64 (t, ${}^{3}J$ = 7.3 Hz, 1 H, CH), 7.92 (dd, ${}^{3}J$ = 8.0 Hz, ${}^{4}J$ = 1.3 Hz, 1 H, CH), 7.92 (dd, ${}^{3}J$ = 8.0 Hz, ${}^{4}J$ = 1.3 Hz, 1 H, CH). 13 C NMR: 36.0 (CH₂), 36.3 (CH), 105.9 (C), 113.9 (C), 117.4 (CH), 123.3 (CH), 123.8 (C), 125.2 (CH), 125.6 (CH), 130.3 (CH), 131.3 (CH), 131.7 (CH), 133.6 (CH), 142.0 (C), 153.7 (C), 158.0 (C), 161.0 (C=O), 164.1 (C=O). EI-MS: 371 (M⁺, 11), 343 (16), 328 (18), 111 (17), 95 (16), 85 (35), 71 (55), 57 (100), 43 (100). Anal. Calcd for C₁₈H₁₁BrO₄ (371.2): C 58.25, H 2.99%. Found: C 58.42, H 3.05%.

4-(4-Methylphenyl)-3,4-dihydro-2H,5H-pyrano[3,2c]chromene-2,5-dione (10c):

White powder, yield: 0.52 g (85%), m.p. 68-170 °C. IR (KBr) (v_{max}/cm^{-1}): 1785, 1701, 1658, 1097 cm⁻¹. ¹H NMR: 2.29 (s, 3 H, CH₃), 3.11 (dd, ${}^{2}J = 16.1$ Hz, ${}^{3}J =$ 1.8 Hz,1 H, CH), 3.18 (dd, ${}^{2}J = 16.1$ Hz, ${}^{3}J = 7.5$ Hz, 1 H, CH), 4.48 (dd, ${}^{3}J = 7.5$ Hz, ${}^{3}J = 1.8$ Hz, 1 H, CH), 7.08 (d, ${}^{3}J = 6.0$ Hz, 2 H, 2 CH), 7.12 (d, ${}^{3}J = 6.0$ Hz, 2 H, 2 CH), 7.34-7.40 (m, 2 H, 2 CH), 7.62 (t, ${}^{3}J = 7.2$ Hz, 1 H, 1 CH), 7.90 (dd, ${}^{3}J = 8.0$ Hz, ${}^{4}J = 1.4$ Hz, 1 H, CH). ¹³C NMR: 21.0 (CH₃), 35.6 (CH₂), 36.1 (CH), 106.6 (C), 113.7 (C), 116.9 (CH), 122.8 (CH), 126.4 (CH), 126.5 (2 CH), 129.3 (CH), 129.9 (2 CH), 136.4 (C), 137.8 (C), 153.2 (C), 157.1 (C), 160.7 (C=O), 164.3 (C=O). EI-MS: 306 (M⁺, 7), 278 (12), 263 (10), 111 (15), 95 (15), 85 (25), 71 (55), 57 (100), 43 (96). Anal. Calcd for C₁₉H₁₄O₄ (306.32): C 74.50, H 4.61%. Found: C 74.32, H 4.49%.

4-(4-Methoxyphenyl)-3,4-dihydro-2H,5Hpyrano[3,2-c]chromene-2,5-dione (10d):

White powder, yield: 0.53 g (87%), m.p. 143-145°C. IR (KBr) (v_{max}/cm^{-1}) : 1777, 1699, 1659, 1660, 1098 cm⁻¹. ¹H NMR: 3.08 (dd, ³J = 16.1 Hz, ²J = 1.6 Hz, 1H, CH), 3.17 (dd, ${}^{3}J = 16.1$ Hz, ${}^{3}J = 7.4$ Hz, 1 H, CH), 3.74 (s, 3 H, OCH₃), 4.48 (dd, ${}^{3}J = 7.4$ Hz, ${}^{2}J =$ 1.8 Hz, 1 H, CH), 6.82 (d, ${}^{3}J = 8.6$ Hz, 2 H, 2 CH), 7.16 (d, ${}^{3}J = 8.6$ Hz, 2 H, 2 CH), 7.34-7.39 (m, 2 H, 2 CH), 7.59 (t, ${}^{3}J = 8.2$ Hz, 1 H, 1 CH), 7.90 (dd, ${}^{3}J =$ 9.0 Hz, ${}^{4}J = 1.3$ Hz, 1 H, CH). ${}^{13}C$ NMR: 35.2 (CH₂), 36.2 (CH), 55.3 (OCH₃), 106.7 (C), 114.7 (2 CH), 116.6 (C), 116.9 (CH), 127.6 (CH), 127.8 (2 CH), 132.7 (C), 132.8 (CH), 153.2 (C), 157.0 (C), 158.5 (C), 159.3 (C), 160.8 (C=O), 164.4 (C=O). EI-MS: 322 (M⁺, 9), 294 (14), 279 (12), 111 (16), 95 (15), 85 (22), 71 (55), 57 (100), 43 (92). Anal. Calcd for C₁₉H₁₄O₅ (322.31): C 70.80, H 4.38%. Found: C 71.02, H 4.49%.

References

[1] Cagniant, P.; Cagniant, D. In Advances in Heterocyclic Chemistry; Katritzky, A. R.; Boulton, A. J.; Eds.; Academic Press: New York, **1975**, Vol.18, p 337. Nicolaou, K. C.; Pfefferkorn, J. A.; Roecker, A. J.; Cao. G. Q.; Barluenga, S.; Mitchell, H. J. Natural Product-like Combinatorial Libraries Based on Privileged Structures, **2000**.

[2] Nicolaou, K. C.; Pfefferkorn, J. A.; Roecker, A. J.; Cao, G.-Q.; Barluenga, S.and Mitchell H. J. *J. Am*.

Chem. Soc. 2000, 122, 9939.

[3] Green, G. R.; Evans, J. M.; Vong, A. K. in *Comprehensive Heterocyclic Chemistry II*: Katritzky, A. R.; Rees, C. W.; Scriven, E. F.; Eds.; Pergamon Press, Oxford, **1995**, *5*, p. 469.

[4] Foye, W.O. *Principi Di Chemico Frmaceutica*, *Piccin*, Padova, Italy, **1991**.

[5] Konkoy, C. S.; Fick, D. B.; Cai, S. X.; Lan, N. C.; Keana, J. F. W.; *PCT Int Appl WO* 0075123, **2000**, *Chem. Abstr.* **2001**, *134*, 29313a.

[6] (a) Pastine, S. J.; Youn, S. W.; Sames, D. Org. Lett.

2003, *5*, 1055; (b) Youn, S. W.; Pastine, S. J.; Sames,

D. Tetrahedron 2003, 59, 8859; (c) Hardouin, C.;

Burgaud, L.; Valleix, A.; Doris, E. *Tetrahedron Lett.* **2003**, *44*, 435; (d) Shi, L.; Narula, C. K.; Mak, K. T.; Kao, L.; Xu, Y.; Heck, R. F. *J. Org. Chem.* **1983**, *48*, 3894.

[7] Kuwada, T.; Harada, K.; Nobuhiro, J.; Choshi, T. *Heterocycles* **2002**, *57*, 2081.

[8] Wang Q.; Finn M. G. Org. Lett. 2000, 2, 4063.

[9] Broom, A. D.; Shim, J. L.; Anderson, G. L. J. Org. Chem. **1976**, *41*, 1095.

[10] Yu, N.; Aramini, J. M.; Germann, M. W.; Huang, Z. *Tetrahedron Lett.* **2000**, *41*, 6993.

[11] Sheibani, H.; Mosslemin M. H.; Behzadi, S.; Islami, M. R.; Saidi, K. *Synthesis* **2006**, 435.

[12] Lacova, M.; Stankovicova, H.; Boha, A.; Kotzianova, B. *Tetrahedron* **2008**, *64*, 9646.

[13] Ahluwalia, V. K.; Kumar, R.; Khurana, A.; Bhatla, R. *Tetrahedron* **1990**, *46*, 3953.

[14] Abdolmohammadi, S.; Balalaie, S. *Tetrahedron Lett.* **2007**, *48*, 3299.

[15] Yavari, I.; Hossaini, Z.; Sabbaghan, M. *Tetrahedron Lett.* **2006**, *47*, 6037.

[16] Yavari, I.; Sabbaghan, M.; Hossaini, Z. Mol. Div. 2007, 11, 1.