

# Effects of foliar application of salicylic acid on pigments, photosynthesis, ion leakage, compatible osmolytes, and antioxidant enzymes of rapeseed (*Brassica napus* L.) under chilling stress

# Hamed Sepahvand, Hamid Reza Eisvand\*, Omidali Akbarpour

Department of Plant Production Engineering and Genetics, Lorestan University, Lorestan, Iran

## Abstract

In the present study, foliar application of salicylic acid (SA) was investigated in terms of its effects on a number of physiologic characteristics of rapeseed, Danob cultivar under chilling stress during the crop year 2018-2019 in the farm of Boroujerd Agriculture Research Site using a split plot design with 4 repetitions. Treatments included sowing date at two levels of conventional sowing date (late September) and late sowing (15-day delay, which represents chilling stress condition) as the main plot and 5 levels of sprinkling SA including no sprinkling (control) and treatments with 0, 100, 200, 300, and 400  $\mu$ M SA as the subplot. Findings revealed that conventional sowing date along with applying 100 µM SA resulted in the maximum chlorophyll (a, b, and total), anthocyanins, and proline contents while late sowing date with applying 100 µM SA resulted in the maximum flavonoids and soluble sugar contents. The highest levels of catalase enzyme activities were recorded for the plants treated with 100 and 400 µM SA, but delayed sowing date along with 200 µM SA led to the highest activity of superoxide dismutase. Non-application of SA ( $\mu$ M) in the rapeseeds sown during the conventional sowing date showed the highest percentage of ion leakage. Applying low concentration of SA to the rapeseed plants sown at the conventional sowing date seems to improve their chlorophyll (a, b, and total) and anthocyanin contents. Increasing the concentration of SA in delayed sowing could reduce the adverse effects of chilling stress in the study. In the case of flavonoids and soluble sugars, applying 100 μM SA in the delayed sowing group compensated for the negative effects of low temperature compared with the control, improving the plant's resistance to this stress. In sum, the most favorable performance in most characteristics of the rapeseeds was obtained with conventional sowing date along with applying 100 μM SA.

Keywords: chilling stress, proline, rapeseed, soluble sugars, sowing date

**Sepahvand, H., H.R. Eisvand, O. Akbarpour. 2023.** 'Effects of foliar application of salicylic acid on pigments, photosynthesis, ion leakage, compatible osmolytes, and antioxidant enzymes of rapeseed (*Brassica napus* L.) under chilling stress'. *Iranian Journal of Plant Physiology* 13(2),4523-4534.

# Introduction

\* Corresponding Author

E-mail Address: <u>eisvand.hr@lu.ac.ir</u> Received: February, 2023 Accepted: May, 2023 Rapeseed (*Brassica napus L.*) is the second main oil seed crop in the world composing 12% of the vegetable oil produced worldwide. It not only provides for the oil required for human food in cooking, but also is used in feed as a rich source of protein for farm animals and is a renewable source

for biodiesel as well as industrial applications (Lei et al., 2019).

Plants face various biotic and abiotic stresses. Among abiotic stresses, chilling stress changes various morphological, cytological, and other biochemical processes in plants (Saleem et al., 2021). In fact, low temperature is an influential environmental factor affecting agricultural plants' geographical distribution and performance (Zhu et al., 2021). Chilling stress induces physiological and metabolic changes in reactive oxygen species (ROS), malondialdehyde (MAD), sucrose, lipid peroxidation, proline and other metabolites (Lei et al., 2019). Plants' tolerance when they are faced with stress is a function of the unsaturated fatty acid contents of the lipid membrane and its degree of unsaturation. Low temperature can alter permeability and fluidity of the cell membrane, disturbing its stability, and reducing its unsaturated fatty acid contents. These adverse effects impair the plant's natural growth. Moreover, chilling stress disturbs the performance of photosynthesis II reactions, speeds up the formation of ROS, and disturbs the accumulation of photosynthesis pigments (Li and Wang, 2021).

In order to grow under this condition, plants adopt special strategies, among which employing plant growth regulators plays an important role in mitigating the effects of stress (Saleem et al., 2021). Growth regulators have a crucial role in monitoring various growth processes and signaling cascades in the plants under stress conditions. Salicylic acid is an important growth regulator in plants with the ability to mitigate biotic and abiotic stresses. It is a main signaling molecule in increasing the plant's resistance to abiotic stresses (Kohli et al., 2018). Phytohormones such as salicylic acid (SA), which are known for their role in plants' growth, development, and responses to stress, are natural nontoxic substances produced either by plants or synthetically and can actively modify the plants' physiological processes (Song et al., 2022). Eisvand

et al. (2015) reported that priming maize seeds with 100 ppm SA improved germination and increased the activity of catalase and peroxidase enzymes in leaves. In addition, application of SA can help the plant to tolerate biotic and abiotic stresses through regulation of various physiological, cytological, and biochemical properties. It has shown the potential to reduce and modify various changes in plants due to stress. Endogenous and exogenous salicylic acids play a crucial role in mitigating the changes due to the cold temperature through activating various signaling pathways such as dependent or independent signaling pathways, mitogen activated protein kinase pathways (MAPKs), and ROS. Activation of these pathways through upregulation of antioxidants, osmolytes, and other proteins that respond to cold, e.g. dehydrin and other families of proteins, result in recovering from the chill-induced changes (Saleem et al., 2021).

Applying SA to improve the rapeseed plants' tolerance to chilling stress may be dose dependent; therefore, it is imperative to use the optimal concentration. Considering the antioxidant properties of salicylic acid, foliar application of various concentrations of this quasi hormone was investigated in this study in terms of their mitigating effects on rapeseeds under chilling stress.

#### **Materials and Methods**

The experiment was conducted as a split plot design with 4 repetitions in the farm of Boroujerd Agriculture Research Site (48° 45' E, 23° 55 N, and Alt. 1235 m above sea level) during the crop year 2018-2019. Treatments included sowing date at two levels of conventional sowing date (late September) and late sowing (15-day delay, representing chilling stress condition) as the main plot and 5 levels of SA treatment as foliar sprinkling (0, 100, 200, 300, and 400  $\mu$ M) as the subplot. Analysis of the physical and chemical

Table 1

Physical and chemical characteristics of farm's soil

K (ppm)	P (ppm)	N (ppm)	рН	EC (ds.m-1)	texture	Sample depth (cm)	
335	7.1	0.12	7.7	0.51	Silty Clay	0-30	

characteristics of the farm's soil is presented in Table 1.

Based on the soil analysis results, 150 kg ha<sup>-1</sup>, 150 kg ha<sup>-1</sup>, and 100 kg ha<sup>-1</sup> triple superphosphate, potassium phosphate, and urea were applied to the soil, respectively as fertilizers. A sprinkler irrigation system was used in the study field, which was divided into plots with randomized complete block design with four repetitions.

After preparation of the farm through plowing, disking, and harrowing, seeds of rapeseed, Danob cultivar were sown in 5x2 m plots and on 6 rows with the intensity of 700,000 plants ha<sup>-1</sup>, in a depth of 2 cm. The distance between two rows and between two plants in each row were considered as 35 cm and about 4 cm, respectively. The distance between blocks and the main plots was 1 m, and plastic covers were used to avoid sprinkling leakage from reaching the nearby plots. Following the 30-year meteorological data of the study region, foliar application of SA started when the 7-10 °C, mean temperature approached approximately 50 days after sowing (Table 2).

#### Photosynthesis pigment assay

Sampling for chlorophyll (a and b) and carotenoids' concentration was done 10 days after foliar application of SA. Leaf tissues (0.5 g) were pulverized using liquid nitrogen and acetone 80%. A spectrophotometer (BT600 Plus, Canada) was used to assay chlorophyll a, chlorophyll b, and carotenoid contents at 663 nm, 465 nm, and 470 nm wavelengths, respectively (Llchten and Babani, 2000):

Chlorophyll a = (19.3 \* A663 - 0.86 \* A645) V/100W

Chlorophyll b = (19.3 \* A645 - 3.6 \* A663) V/100W

Carotenoids = 100 (A470) - 3.27(mg chl. a) - 104 (mg chl. b)/227

#### Anthocyanin assay

Wagner's (1979) method was used to assay anthocyanin contents by a spectrophotometer in  $\mu$ g/fresh weight at 550 nm wavelength, using Equation 1:

where A, e, b, and c are extinction coefficient, absorption, cuvette width, and concentration of

Table 2
Temperature (°C) fluctuations of experimental site (2018)

Dates	Minimum	Maximum	Average
23 Sept. – 22 Oct.	2.3	22.8	12.5
23 Oct. – 21 Nov.	-1.95	15.5	6.7
22 Nov. – 21 Dec.	-7.2	7.5	0.1

the solution, respectively.

#### Flavonoids assay

Absorption of the extracts was read at 270, 300, and 330 nm. The extinction coefficient  $\varepsilon$  = 3300 mM cm<sup>-1</sup> was used to assay flavonoid contents, reported in  $\mu$ M g<sup>-1</sup> (Krizek, 1998).

#### Relative ion leakage assay

In order to assay relative ion leakage in the samples, their primary electric conductivity (Lt) was measured using a digital EC meter (Metrohm, 644). After measuring their final electric conductivity (LO), the ion leakage was measured using the following formula (Lutts et al., 1995):

LT/LO x 100.

# Proline, soluble sugars, and antioxidant enzyme assays

Leaf proline and soluble carbohydrate contents were assayed following the methods described by Bates (1973) and Kochert (1987), respectively. Also, activities of superoxide dismutase and catalase enzymes were assayed following the methods explained in Giannopolitis and Ries (1977) and Cakmak and Horst (1991), respectively

#### **Statistical Analysis**

The data were analyzed using SAS (Version 9.1). Means were compared using Duncan's Multiple Range Test (P $\leq$ 0.05), and Excel (2019) was employed to draw the graphs.

Table 3
Analysis of variance of some physiological traits of rapeseed under the influence of sowing date and salicylic acid treatments

Source of	D	Chl.	Chl.	Chl.	Car	Flavonoids	Anthocyanins	Proline	Soluble	Catalase	Superoxide	Ion leakage
Variation	f	(a)	(b)	Total					Sugars		Dismutase	
Replicate	1	0.01 <sup>ns</sup>	$0.01^{*}$	0.021 <sup>ns</sup>	0.01*	0.002 <sup>ns</sup>	0.0001 <sup>ns</sup>	2.69 <sup>ns</sup>	64.99 <sup>ns</sup>	0.0001 <sup>ns</sup>	1.69 <sup>ns</sup>	12.78 <sup>ns</sup>
SD	2	2.64**	1.2**	7.4**	0.001 <sup>ns</sup>	0.23**	0.26*	473.07**	843.2**	0.0003 <sup>ns</sup>	20.55*	69.9*
Error main	1	0.02	0.002	0.04	0.001	0.001	0.001	3.52	8.92	0.0001	1.39	6.03
SA	1	0.50**	0.50**	1.91**	0.054**	0.032**	0.023**	35.38*	78.36 <sup>ns</sup>	0.001**	26.73**	63.12**
SD × SA	2	$0.15^{*}$	0.07**	0.37**	0.0001 <sup>ns</sup>	0.008**	0.005*	3.4 <sup>ns</sup>	140.73 <sup>* </sup>	0.0001 <sup>ns</sup>	6.94**	62.85**
Error	4	0.05	0.01	0.07	0.007	0.002	0.002	14	43.2	0.0001	1.65	9.85
Coefficient		11.7	16.6	10.6	10.3	11.8	9.5	13.84	12.02	7.40	12.80	7.42

of Variation (%)

\*\*and \* indicate significance at the probability level of 1 and 5%, respectively, and ns indicates non-significance; SA: salicylic acid, SD: sowing date

Table 4

Mean comparisons of interaction effects of sowing date × salicylic acid foliar application on some physiological traits of rapeseed

Treatments	Salicylic	Chl. a	Chl. b	Total Chl.	Flavonoids	Anthocyanins	Soluble	Superoxide	lon
	Acid	(mg/g FW)	(mg/g FW)	(mg/g FW)	(mg/g FW)	(µg/g FW)	Sugars	Dismutase	Leakage
	(µM)						(mg/g FW)	(U/mg Protein)	(%)
Conventional	Control	1.88bcd	0.68c	2.56c	0.21f	0.42bc	51.39cd	11.53ab	44.4ab
Sowing Date	0	1.86bcd	0.49d	2.35c	0.26ef	0.56a	51.98cd	10.66abc	46.6a
	100	2.74a	1.33a	4.06a	0.32de	0.59a	46.90d	6.88ef	35.8c
	200	2.48a	1.01b	3.48b	0.35cd	0.59a	46.6d	6.18f	34c
	300	2.06b	0.51d	2.57c	0.23f	0.56a	51.76cd	9.09cd	40.8b
	400	1.89bc	0.68c	2.57c	0.22f	0.55a	54.23bcd	11.92ab	45ab
Delayed	Control	1.52d	0.36de	1.87d	0.31de	0.35c	52.16cd	11.61ab	46.4a
Sowing Date	0	1.51d	0.31e	1.82d	0.33cd	0.35c	58.18bc	11.80ab	45.4ab
	100	1.87bcd	0.68c	2.56c	0.53a	0.48b	69.57a	9.19cd	42.8ab
	200	1.71bcd	0.73c	2.43c	0.43b	0.45b	58.69bc	8.57de	40.6b
	300	1.89bc	0.42de	2.31c	0.44b	0.38c	51.71cd	12.65a	43.5ab
	400	1.60cd	0.27e	1.86d	0.39bc	0.36c	62.85ab	10.30bcd	43.3ab

Different letters in each column indicate a significant difference (P≤0.05) according to Duncan's multiple range test.

#### Results

#### Chlorophyll (a)

Results of ANOVA showed that the effects of main factors of the study, sowing date, and SA application, as well as the interaction of the effects of sowing date + SA were significant on chlorophyll (a) contents of the rapeseed plants under study both at p≤0.01 and p≤0.05 (Table 3). Comparison of mean chlorophyll (a) contents revealed that the conventional sowing date + 100 µM SA resulted in the highest level of chlorophyll (a), although this was not significantly different from that obtained under the conventional sowing date + 200  $\mu$ M SA treatment with a mean chlorophyll (a) content of 2.48 mg g<sup>-1</sup> (Table 4). The combined treatment of delayed planting date ± non-application of salicylic acid (0  $\mu$ M) with an average of 1.51 mg/g resulted in the lowest amount of chlorophyll a. Also, conventional planting date + 100 µM salicylic acid increased chlorophyll a by 47.31% compared to conventional planting date + non-application of salicylic acid (0) (Table 4). Conventional planting date + 100  $\mu$ M salicylic acid increased 81.45% of chlorophyll a compared to delayed planting date + non-application of salicylic acid (0) (Table 4). Foliar application of SA had no significant effects on chlorophyll (a) contents of the rapeseeds under the delayed sowing date (chilling stress group) as shown by Table 4.

#### Chlorophyll (b)

Significant effects of the main factors of the study and the interaction between sowing date + SA were observed on chlorophyll (b) contents at  $P \le 0.01$  (Table 3). Maximum and minimum levels of chlorophyll (b) were recorded in the rapeseeds treated with the conventional sowing date + 100  $\mu$ M SA (1.33 mg g<sup>-1</sup>) and the delayed sowing date + 400  $\mu$ M SA (0.27 mg g<sup>-1</sup>), respectively. Amongst delayed sowing groups, the highest chlorophyll (b) contents were observed with 100 and 200  $\mu$ M SA treatments (Table 4). Also, conventional planting date + 100  $\mu$ M salicylic acid increased chlorophyll a by 171/42% compared to the conventional planting date + non-application of salicylic acid (Table 4). Conventional planting date + 100  $\mu$ M salicylic acid increased chlorophyll a contents by 329% compared to the delayed planting date + non-application of salicylic acid (Table 4).

#### Chlorophyll (a + b)

Sowing date, SA application, and the interaction of sowing date + SA showed significant effects on chlorophyll (a + b) contents of the rapeseed plants under study at p≤0.01 (Table 3). The conventional sowing date + 100  $\mu$ M SA resulted in the highest mean chlorophyll (a + b) content (4.06 mg g<sup>-1</sup>) while the delayed sowing date + non-application of SA resulted in the lowest mean chlorophyll (a + b) content (1.28 mg g<sup>-1</sup>) as shown in Table 4.

#### Carotenoids

The effects of SA on carotenoids contents of the experimental plants showed significant difference at p $\leq$ 0.01 (Table 3). Compared with the control (no foliar application) carotenoid contents increased under SA treatments, and 200 and 0  $\mu$ M SA resulted in the highest (0.89 mg g<sup>-1</sup>) and lowest (0.69 mg g<sup>-1</sup>) carotenoid contents, respectively (Fig. I).

#### Flavonoids

The effects of main factors of the study and their interactions were significant on flavonoid contents of the rapeseed plants at  $p \le 0.01$  (Table 3). Treatments with delayed sowing date + 100  $\mu$ M SA and the conventional sowing date + control (no foliar spray) resulted in the maximum (0.53 mg g<sup>-1</sup>) and minimum (0.21 mg g<sup>-1</sup>) mean flavonoid contents (Table 4). Moreover, similar decreasing effects were observed on carotenoid contents in the conventional sowing date by 300 and 400  $\mu$ M SA application (Table 4).

#### Anthocyanins

Effects of sowing date and SA application, and their interactions were significant on anthocyanins content (Table 3). Comparison of mean anthocyanin contents showed that the

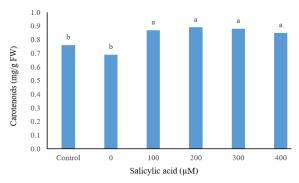


Fig. I. Effect of different levels of salicylic acid on leaf carotenoids; different letters indicate a significant difference (P $\leq$ 0.05) according to Duncan's multiple range test.

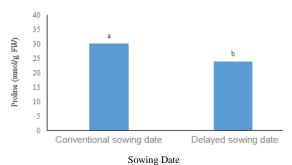


Fig. II. Mean comparison of leaf proline content under the influence of sowing date treatment; different letters indicate a significant difference ( $P \le 0.01$ ) according to Duncan's multiple range test.

conventional sowing date along with all concentrations of SA led to increased anthocyanin contents. In addition, conventional sowing date + 100 and 200  $\mu$ M SA and also the delayed sowing date + either control (no foliar spray) or 0  $\mu$ M SA application recorded the maximum (0.59  $\mu$  g<sup>-1</sup>) and minimum (0.35  $\mu$  g<sup>-1</sup>) mean anthocyanin contents (Table 4). Also, the delayed sowing group treated with foliar application of 300 and 400  $\mu$ M SA had similar reducing effects on the production of anthocyanins in the plants under study (Table 4).

#### Proline

ANOVA showed that the effects of main factors of the study, i.e. sowing date and SA application, were significant on proline content of the plants (Table 3). Compared with the delayed sowing, conventional date had an increase by 26.27% in the proline level (Fig. II). Also, comparison of mean proline contents revealed that applying 100  $\mu$ M SA led to 23.64% increase in proline contents as compared with non-application of SA (Fig. III).

#### Soluble sugars

Based on the ANOVA the effects of sowing date and interaction of sowing date × SA application were significant on soluble carbohydrates of the rapeseed (Table 3). Comparison of means showed that the delayed sowing date + 100 µM SA resulted in an increase by 49.29% in the soluble sugars in comparison with the combined treatment of the conventional sowing date + 200  $\mu$ M SA (Table 4). The delayed planting date + salicylic acid (100  $\mu$ M) compared to the delayed planting date + nonapplication of salicylic acid increased the level of soluble sugars by 19.57% (Table 4). The delayed planting date + salicylic acid (100  $\mu$ M) compared to conventional planting date + salicylic acid (100  $\mu$ M) increased the level of soluble sugars by 48.33% (Table 4).

#### Catalase

Results of ANOVA showed that SA treatment had a significant effect ( $p \le 0.01$ ) on catalase contents of the rapeseed plants (Table 3). Foliar application with 400  $\mu$ M SA resulted 44.44% increase in catalase antioxidant enzyme activities compared with 100  $\mu$ M SA treatment (Fig. IV). The application of the highest and lowest concentrations of salicylic acid, 400 and 0  $\mu$ M, increased the activity of catalase compared to the control by 18.18% (Fig. IV).

#### Superoxide dismutase

The effects of main factors of the study and their interaction (sowing date × foliar SA) were significant on the activities of superoxide dismutase enzyme (Table 3). Comparison of means revealed that the delayed sowing date + 300 µM SA increased activity of this enzyme by 104.69% compared with the combined treatment of the conventional sowing date + 200 µM SA (Table 4). The interaction effect of delayed planting date + salicylic acid (300  $\mu$ M) compared to delayed planting date + non-application of salicylic increased the activity of this antioxidant by 7.20%. Finally, the delayed planting date + salicylic acid (300 µM) compared to conventional planting date + non-application of salicylic increased the activity of this antioxidant by 18.66%.

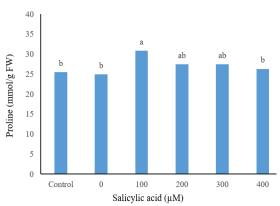


Fig. III. Mean comparison of leaf proline content among different levels of salicylic acid; different letters indicate a significant difference ( $P \le 0.05$ ) according to Duncan's multiple range test.

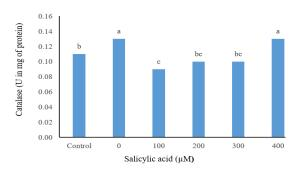


Fig. IV. Mean comparison of catalase levels under different levels of salicylic acid treatment; different letters indicate a significant difference ( $P \le 0.05$ ) according to Duncan's multiple range test.

#### Ion leakage

The main factors of the study (sowing date and SA application) and their interaction had significant effects on the ionic exchange of the plants in experimental groups at p≤0.01 and p≤0.05 (Table 3). Maximum levels of ion leakage were observed in the conventional sowing date + non-application of SA and the delayed sowing date + control groups as 46.6% and 46.4%, respectively while the minimum levels were recorded in the conventional sowing date + 200 µM SA and the conventional sowing date + 100 µM SA as 34% and 35.8%, respectively (Table 4).

#### Discussion

Chilling stress disturbs chloroplast enzymatic activates and membrane status which gives rise to photo inhibition in PSII and PSI photosystem and reduced photosynthesis performance (Liu et al.,

2018). The adverse effects of this stress on PSII are higher than those in PSI (Adamski et al., 2020). Plant growth regulators, salicylic acid, and its derivatives play an important role in plants' growth, photosynthesis, stomatal conductivity, perspiration, and tolerance to stress conditions (Heydarnejadiyan et al., 2020). Early sowing date + 200 µM SA resulted in the highest level of chlorophyll (a) contents of flax plants (Shenavaei Zare et al., 2021). Low temperature due to the production of ROS, disrupts photosynthesis (Sharma et al., 2020). The destructive effect of low temperature was reported to reduce stomatal conductivity or photochemical activity, which led to photo inhibition and reduced *P<sub>N</sub>* and chlorophyll contents of Camelina (Xu et al., 2022). Shenavaei Zare et al. (2021) reported that early sowing date in flax increased chlorophyll (b) contents of flax by 66.87% compared with late sowing group, and SA (100  $\mu$ M) resulted in higher chlorophyll (b) contents in comparison with glycine betaine and sodium nitroprusside treatments.

Applying SA in soybean resulted in the maximum chlorophyll (a, b, and total) contents in comparison with the control and jasmonic acid groups (Farhangi-Abriz and Ghassemi-Golezani, 2018). In addition, 100  $\mu$ M salicylic acid increased chlorophyll (a+b) contents of *Mentha piperita* L. by 4.89% in comparison with non-application of SA (Jahani et al., 2021).

Salicylic acid is a soluble phenolic compound and an endogenous growth regulator that contributes as a signaling molecule in regulation of physiological processes in plants, improving their growth parameters such as shoot length, biomass, chlorophyll pigments and carbohydrates contents, stomatal adjustments, nutrient uptakes, chlorophyll and protein synthesis, inhibition of ethylene biosynthesis, perspiration, and photosynthesis (Parveen et al., 2021). The highest amount of carotenoid was obtained with the application of salicylic acid (50 Mm) in white mustard (mustard sprouts) (Artés-Hernández et al., 2022). By increasing the level of concentration of salicylic acid (6 mM), the amount of carotenoid in sunflower plant increased (Parveen et al., 2021).

Phenolic and flavonoid contents increase because of abiotic stresses in the environment such as chilling stress, heavy metals, drought, and nutrient deficiency to protect plant cells against ROS (Tavallali et al., 2020). Applying SA and brassinolid in *Brassica nigra* increased flavonoid contents (Ghassemi-Golezani et al., 2020). Gene expression and activities of phenylalanine ammonia lyase (PAL) enzyme in leaves of *Crocus sativus* pretreated with SA increased, which in turn resulted in accumulation of phenolics and flavonoids (Tajik et al., 2019). Also, Abdelhameed et al. (2021) found increased accumulation of proline, total phenols, and flavonoids in *Trigonella foenum-graecum* L. treated with SA.

Delayed sowing in rapeseeds was found to reduce anthocyanin significantly in comparison with early sowing date, and the synthesis and accumulation of anthocyanins in epidermic layers of the plants can affect their antioxidant potentials and reduce the adverse effects of oxidative stress (Davami et al., 2022). SA treatment in safflower improved photosynthesis speed, anthocyanin content, and activities of phenylalanine ammonia lyase enzyme (Chavoushi et al., 2020). Also, Kohli et al. (2018) found maximum anthocyanin contents in *Brassica juncea* L. under combined treatment with SA + 24epibrassinolide.

Low temperature shock causes huge changes in the membrane permeability, free proline contents, and malondialdehyde levels of plants (Nesterova et al., 2019). In their study on rapeseed, Teymoori et al. (2021) found that early sowing date increased proline contents of the plants by 74.36% and 37.82% during 2015-2016 and 2016-2017 crop years, respectively in comparison with the delayed sowing. Unlike the present study, delayed sowing date in the study by Shenavaei Zare et al. (2021) increased proline contents of flax compared with early sowing. As a multipurpose amino acid, proline content of leaves accumulates in many plants in response to abiotic stresses and protects cell membranes, proteins, and cytoplasmic enzymes from the adverse stress conditions by scavenging oxygen free radicals, which damage cell membranes (Davami et al., 2022). Application of SA in Triticum aestivum under freezing stress through regulation of sucrose and free proline concentrations (via regulating carbon and nitrogen metabolisms) reduced cell necrosis and therefore, improved the plant's tolerance to freezing stress (Wang et al., 2022).

Plants adapt to low temperature through a number of morphological, physiological, biochemical. and molecular changes (Bhattacharya, 2022). Through metabolic changes (betaines, polyamines, and amino acids) plants resist chilling stress (Qu et al., 2019). Chilling stress was reported to affect carbohydrate metabolism in maize plants, and many carbohydrate metabolites including retene, trehalose-6phosphate, fructose, fructose-6-phosphate, and glucose accumulated in this plant to confront combined chilling + draught stress (Guo et al., 2021). Soluble sugars and alcoholic sugars function as osmotic regulators signal molecules, and chilling stress protectors in plants and through scavenging ROS in low temperature increase plants' resistance against chilling stress (Hussein et al., 2018). Teymoori et al. (2020) reported that delayed sowing of rapeseeds in two consecutive crop years improved soluble carbohydrate contents of leaves as compared with early sowing date. Applying SA in Magnolia wufengensis under freezing stress resulted in the increased accumulation of soluble sugars such as glucose, fructose, and retene through increased activities of amylase, sucrose-P-synthase, and sucrose synthase enzymes, and eventually these changes in metabolites improved the plants' tolerance to stress (Duan et al., 2022). Temperature stress (-2 °C) resulted in synthesis of the highest levels of soluble sugars in rapeseeds (Lei et al., 2019). Applying SA was also found to have increased carbohydrate levels in safflower (Shaki et al., 2018). This plant growth regulator at 2  $\mu$ M concentration was reported to increase proline, soluble carbohydrate, and chlorophyll (a, b, and total) contents of olive compared to the control plants (Shafiei, et al., 2019). Priming Pisum sativum seeds with SA improved growth, photosynthesis, antioxidants (superoxide dismutase, catalase, peroxidase, ascorbate peroxidase, and glutathione reductase), increasing accumulation of osmolyte regulators including soluble sugars and proline (Ahmad et al., 2020). Applying lower concentrations of SA (0, 0.5, 1, and 1.5 mM) resulted in the highest activities of catalase enzyme in wheat (Ignatenko et al., 2019). Also, lower levels of salicylic acid through regulation of antioxidant defense system, played a key role in mitigating the chilling damage in beans (Soliman et al., 2018).

Excessive generation of ROS due to chilling stress can cause severe oxidative damage in plants. Therefore, antioxidant defense mechanisms such as superoxide dismutase and peroxidases and also nonenzymatic antioxidants such as phenolic compounds (phenolic acids and flavonoids) scavenge ROS (Rezaie et al., 2020). Zand-Silakhoor et al. (2021) reported that under delayed sowing date, the percentage of antioxidant activities in Hibiscus sabdariffa L. increased so that the lowest antioxidant activity (71.57%) was recorded in plants sown on 4<sup>th</sup> June while 2<sup>nd</sup> July and 18<sup>th</sup> June sowing dates resulted in the highest antioxidant activities, 78.62% and 78.20%, respectively. Compared to early sowing date, delayed sowing group of flax plants showed an increase by 2.16% in the activities of superoxide dismutase enzyme, and the activity of this hormone increased under lower concentration of SA (1 mM) in comparison with the higher concentration of SA and other phytohormones (Shenavaei Zare et al., 2022). Biareh et al. (2022) found that salicylic acid can affect the activities of hydrogen peroxide, catalase, and peroxidases in a dose-dependent manner.

Biotic and abiotic stresses can make changes such as withering leaf, reducing leaf surface area, changes in relative water contents, electrolyte leakage, and generation of ROS (Hasanuzzaman et al., 2020). Salicylic acid plays its role in plants in terms of various physiologic and growth responses such as seed germination, stomatal movements, pigment accumulation, photosynthesis, ethylene biosynthesis, heat generation, enzymatic activities, nutrient uptake, florescence, cell membrane performance, nodulation in legumes, and overall growth and development of plants (Ali, 2021). Application of salicylic acid during chilling stress in rassica oleracea L. resulted in reduced ion leakage (Min et al., 2021). Similarly, the level of ion leakage in freezing-stressed spinach reduced upon applying ion SA (Shin et al., 2018).

## Conclusion

Conventional sowing date along with the low concentration of SA (100  $\mu$ M) resulted in the highest levels of chlorophyll (a, b, and total), anthocyanin, and proline in rapeseeds. Higher level of SA (200  $\mu$ M) yielded the highest level of carotenoids. In addition, the highest production and accumulation of flavonoid nonenzyme antioxidant and soluble carbohydrates were recorded with 100 µM SA application. On the other hand, the highest levels of catalase and superoxide dismutase enzymatic antioxidants under delayed sowing date were recorded in the rapeseed plants treated with moderate and high concentrations of SA. The minimum ion leakage was recorded under conventional sowing date and application of SA. Based on the findings, conventional sowing date along with applying low concentration of SA seems to have higher effects on photosynthesis pigments. Considering the appropriate sowing date and lack of chilling stress, this level of SA is probably sufficient as the high concentrations of SA (300 and 400 µM) left negative effects on the plants under study. In contrast, under chilling stress (delayed sowing date), higher concentration of SA in the enzymatic improved plants' antioxidants tolerance. Production of more soluble sugars in the delayed sowing group shows the plant's appropriate use of mechanisms to resist chilling stress. The role of salicylic acid in reducing ion leakage confirms the

importance of this phytohormone in mitigating the negative effects of cell membrane fluidity and maintaining its stability. Finally, the conventional sowing date seems to be more appropriate for the rapeseed crop compared with the delayed sowing, and 100 µM concentration of salicylic acid has more favorable effects under this condition while this concentration of SA compared to the control treatment under chilling stress also played an role through producing effective soluble carbohydrates and activating enzymatic and nonenzymatic antioxidant mechanisms.

Chilling stress disrupts the integrity of the cell membrane and intracellular organelles, decreasing photosynthesis and the accumulation proline, soluble carbohydrates, of and antioxidants. This leads to a decrease in cell activities and finally its destruction. On the other hand, the application of some plant growth regulators, including salicylic acid can reduce the adverse effects of chilling stress. The conventional sowing date along with the application of salicylic acid (100 µM) increased chlorophyll and photosynthetic pigments while in delayed cultivation, chilling stress increased the activity of some antioxidants and soluble sugars. Using higher concentrations of salicylic acid was more effective on the activities of catalase and superoxide dismutase under delayed sowing conditions.

#### References

- Abdelhameed, R.E., A.A.H. Abdel Latef and R.S. Shehata. 2021. Physiological responses of salinized fenugreek (*Trigonella foenumgraecum* L.) plants to foliar application of salicylic acid. *Plants*, 10, (4) 657.
- Adamski, J.M., L.M.G. Rosa, C.R.D. Menezes Peixoto, C.L. Pinheiro, J.P. Fett and R.A. Sperotto. 2020. Photosynthetic activity of indica rice sister lines with contrasting cold tolerance. *Physiology and molecular biology* of plants, 26, 955-964.
- Ahmad, F., A. Kamal, A. Singh, F. Ashfaque, S. Alamri and M.H. Siddiqui. 2020. Salicylic acid modulates antioxidant system, defense

metabolites, and expression of salt transporter genes in *Pisum sativum* under salinity stress. *Journal of Plant Growth Regulation*, 1-14.

- Ali, B. 2021. Salicylic acid: An efficient elicitor of secondary metabolite production in plants. *Biocatalysis and Agricultural Biotechnology*, *31*, 101884.
- Artés–Hernández, F., F.D. Miranda-Molina, T.V. Klug and G.B. Martínez–Hernández. 2022. Enrichment of glucosinolate and carotenoid contents of mustard sprouts by using green elicitors during germination. *Journal of Food Composition and Analysis, 110,* 104546.

- Bates, L.S. 1973. Rapid determination of free proline for water stress studies. Plant Soil, 39, 205-207.
- **Bhattacharya, A**. 2022. *Physiological processes in plants under low temperature stress*. Springer.
- Biareh, V., F. Shekari, S. Sayfzadeh, H. Zakerin, E. Hadidi, J.G.T. Beltrão and A. Mastinu. 2022. Physiological and qualitative response of Cucurbita pepo L. to salicylic acid under controlled water stress conditions. *Horticulturae*, *8*, (1) 79.
- **Cakmak, I. and Horst, W. J.** 1991 Effect of aluminum on lipid peroxidation, superoxide dismutase, catalase, and peroxidase activities in root tips of soybean (*Glycine max*). *Physiologia Plantarum*, 83: 463-468.
- **Chavoushi, M., F. Najafi, A. Salimi and S.A. Angaji.** 2020. Effect of salicylic acid and sodium nitroprusside on growth parameters, photosynthetic pigments and secondary metabolites of safflower under drought stress. *Scientia Horticulturae*, *259*, 108823.
- Davami, P., M.A. Fazel, S. Lak, D. Habibi and A. Mozaffari. 2022. Antioxidant enzyme activities and grain yield of rapeseed (*Brassica napus* L.) of response to late-season drought and sowing date. *Romanian Agricultural Research*, *39*, 67-78.
- Duan, X., Z. Zhu, Y. Yang, J. Duan, Z. Jia, F. Chen, Z. Sang and L. Ma. 2021. Salicylic acid regulates sugar metabolism that confers freezing tolerance in *Magnolia wufengensis* during natural cold acclimation. *Journal of Plant Growth Regulation*, 1-9.
- **Eisvand, H.R., N. Fathi and D. Goudarzi.** 2015. Effects of some PGRs on seedling emergence and CAT and POD activity of maize under low temperature stress. *Iranian Journal of Plant Physiology*, *5*(3), 1393-1402. doi: 10.30495/ijpp.2015.539667
- Farhangi-Abriz, S. and K. Ghassemi-Golezani. 2018. How can salicylic acid and jasmonic acid mitigate salt toxicity in soybean plants? *Ecotoxicology and environmental safety*, *147*, 1010-1016.
- Ghassemi-Golezani, K., N. Hassanzadeh, M.R. Shakiba and B. Esmaeilpour. 2020. Exogenous salicylic acid and 24-epi-brassinolide improve antioxidant capacity and secondary

metabolites of *Brassica nigra*. *Biocatalysis and Agricultural Biotechnology*, *26*, 101636.

- **Giannopolitis, C. N. and Ries, S. K.** 1977 Superoxide dismutase occurrence in higher plants. Plant Physiology 59: 309 -314.
- Guo, Q., X. Li, L. Niu, P.E. Jameson and W. Zhou. 2021. Transcription-associated metabolomic adjustments in maize occur during combined drought and cold stress. *Plant Physiology*, *186*, (1) 677-695.
- Hasanuzzaman, M., M.B. Bhuyan, F. Zulfiqar, A. Raza, S.M. Mohsin, J.A. Mahmud, M. Fujita and V. Fotopoulos. 2020. Reactive oxygen species and antioxidant defense in plants under abiotic stress: Revisiting the crucial role of a universal defense regulator. *Antioxidants*, *9*, (8) 681.
- Heydarnejadiyan, H., A. Maleki and F. Babaei. 2020. The effect of zinc and salicylic acid application on grain yield, essential oil and phytochemical properties of fennel plants under drought stress. *Journal of Essential Oil Bearing Plants, 23,* (6) 1371-1385.
- Hussain, H.A., S. Hussain, A. Khaliq, U. Ashraf, S.A. Anjum, S. Men and L. Wang. 2018. Chilling and drought stresses in crop plants: implications, cross talk, and potential management opportunities. *Frontiers in plant science*, *9*, 393.
- Ignatenko, A., V. Talanova, N. Repkina and A. Titov. 2019. Exogenous salicylic acid treatment induces cold tolerance in wheat through promotion of antioxidant enzyme activity and proline accumulation. Acta Physiologiae Plantarum, 41, 1-10.
- Jahani, F., H.R. Tohidi-Moghadam, H.R. Larijani, F. Ghooshchi and M. Oveysi. 2021. Influence of zinc and salicylic acid foliar application on total chlorophyll, phenolic components, yield and essential oil composition of peppermint (*Mentha piperita* L.) under drought stress condition. *Arabian Journal of Geosciences*, 14, 1-12.
- Kochert, G. 1978. Carbohydrate determination by phenol sulfuric acid method. In: Hellebust J A, Craigie JS (Eds), Handbook of physiological methods. Cambridge. UK: Cambridge University Press, pp. 95-97.
- Kohli, S.K., N. Handa, A. Sharma, V. Gautam, S. Arora, R. Bhardwaj, M.N. Alyemeni, L. Wijaya

and P. Ahmad. 2018. Combined effect of 24epibrassinolide and salicylic acid mitigates lead (Pb) toxicity by modulating various metabolites in *Brassica juncea* L. seedlings. *Protoplasma*, 255, 11-24.

- Krizek, D. T., Britz, S. J. and Mirecki, R. M. 1998 Inhibitory effects of ambient levels of solar UV-A and UV-B radiation on growth of cv. new red fire lettuce. Physiologia Plantarum 103: 1-7.
- Lei, Y.A.N., T. Shah, Y. Cheng, L.Ü. Yan, X.K. Zhang and X.L. Zou. 2019. Physiological and molecular responses to cold stress in rapeseed (*Brassica napus* L.). *Journal of Integrative Agriculture*, *18*, (12) 2742-2752.
- Li, B. and W. Wang. 2021. Salicylic acid induces tolerance of Vitisriparia× V. labrusca to chilling stress by altered photosynthetic, antioxidant mechanisms and expression of cold stress responsive genes. *Plant Signaling & Behavior, 16,* (11) 1973711.
- Lichten Thaler H.K. and F. Babani. 2000. Detection of photosynthetic activity and water stress by imaging the red chlorophyll fluorescence. *Plant Physiology and Biochemistry*. 38, 889-895.
- Liu, X., Y. Zhou, J. Xiaoand and F. Bao. 2018. Effects of chilling on the structure, function and development of chloroplasts. *Frontiers in plant science*, *9*, 1715.
- Lutts, S., J.M. Kint and J. Bouharmont. 1996. NaClinduced senescence in leaves of rice (*Oriza sativa* L.) cultivars differing in salinity resistance. Annals of Botany. 78, 389-398.
- Min, K. and S.R. Lee. 2021. Exogenous Salicylic Acid Alleviates Freeze-Thaw Injury of Cabbage (*Brassica oleracea* L.) Leaves. *Sustainability, 13,* (20) 11437.
- Nesterova, N., O. Pareniuk, V. Illienko, Y. Ruban, K. Shavanova and N. Shpyrka. 2019. Physiological Reactions in Cereals Family Avena Sativa L. and Avena Nuda L., Caused by Low-Temperature Stress Factors. In 2019 IEEE 39th International Conference on Electronics and Nanotechnology (ELNANO) (pp. 502-506). IEEE.
- Parveen, A., M. Arslan Ashraf, I. Hussain, S.
  Perveen, R. Rasheed, Q. Mahmood, S.
  Hussain, A. Ditta, A. Hashem, A.B.F. Al-Arjani
  and A.A. Alqarawi. 2021. Promotion of

growth and physiological characteristics in water-stressed *Triticum aestivum* in relation to foliar-application of salicylic acid. *Water*, *13*, (9) 1316.

- Qu, X., H. Wang, M. Chen, J. Liao, J. Yuan and G. Niu. 2019. Drought stress-induced physiological and metabolic changes in leaves of two oil tea cultivars. *Journal of the American Society for Horticultural Science*, 144, (6) 439-447.
- Rezaie, R., B. Abdollahi Mandoulakani and M. Fattahi. 2020. Cold stress changes antioxidant defense system, phenylpropanoid contents and expression of genes involved in their biosynthesis in Ocimum basilicum L. Scientific reports, 10, (1) 1-10.
- Saleem, M., Q. Fariduddin and T. Janda. 2021. Multifaceted role of salicylic acid in combating cold stress in plants: A review. *Journal of Plant Growth Regulation*, 40, 464-485.
- Shafiei, N., E. Khaleghi and N. Moallemi. 2019. Effect of salicylic acid on some morphological and biochemical characteristics of Olive (*Olea europaea* cv.'Konservalia') under water stress. *Plant Productions*, 42, (1) 15-30.
- Shaki, F., H.E. Maboud and V. Niknam. 2018. Growth enhancement and salt tolerance of Safflower (*Carthamus tinctorius* L.), by salicylic acid. *Current Plant Biology*, 13, 16-22.
- Sharma, P., M.M.M. Sharma, A. Patra, M. Vashisth, S. Mehta, B. Singh, M. Tiwari and V. Pandey. 2020. The role of key transcription factors for cold tolerance in plants. In *Transcription factors for abiotic stress* tolerance in plants, 123-152. Academic Press.
- Shenavaei Zare, M., M. Armin and H. Marvi. 2021. Physiological responses of cotton to stress moderator application on different planting date under saline conditions. *Iranian Journal* of Science and Technology, Transactions A: Science, 45, (1) 11-25.
- Shin, H., K. Min and R. Arora. 2018. Exogenous salicylic acid improves freezing tolerance of spinach (*Spinacia oleracea* L.) leaves. *Cryobiology*, *81*, 192-200.
- Solanki Mital, V., K. Trivedi Sandhya, U.K. Kandoliya and B.A. Golakiya. 2018. Effect of exogenous application of salicylic acid on antioxidative enzymes in black gram (*Vigna mungo* (L.) Hepper) irrigated with saline

water. *International Journal of Chemical Studies*, *6*, 2107-2116.

- Soliman, M.H., A.A. Alayafi, A.A. El Kelish and A.M. Abu-Elsaoud. 2018. Acetylsalicylic acid enhance tolerance of Phaseolus vulgaris L. to chilling stress, improving photosynthesis, antioxidants and expression of cold stress responsive genes. *Botanical studies*, *59*, (1) 1-17.
- Song, W., P. Zhang, H. Zhang, Q. Zhang, M. Ning,
   X. Zhao and C. Shan. 2022. A low concentration of exogenous salicylic acid enhances cold tolerance in Hami melons (*Cucumis melo* var. saccharinus) by modulating salicylic acid-response CmGST genes. *Postharvest Biology and Technology*, 193, 112034.
- Tajik, S., F. Zarinkamar, B.M. Soltani and M. Nazari. 2019. Induction of phenolic and flavonoid compounds in leaves of saffron (*Crocus sativus* L.) by salicylic acid. *Scientia Horticulturae*, 257, 108751.
- Tavallali, V., H. Gholami and O. Espargham. 2020. Biological and pharmacological activities of essential oils of *Ocimum basilicum* L. grown with Zn-salicylic acid nano-complex. *Journal of Applied Botany and Food Quality*, 93, 26-33.
- Teymoori, M., M.R. Ardakani, A.H.S. Rad, M. Alavifazel and P.N. Manavi. 2020. Seed yield and physiological responses to deal with drought stress and late sowing date for promising lines of rapeseed (*Brassica napus* L.). International Agrophysics, 34(3) 321-331.

- Wagner, G. J. (1979) Content and vacuole/extra vacuole distribution of neutral sugars, free amino acids, and anthocyanins in protoplast. Plant Physiology 64: 88-93.
- Wang, W., X. Wang, Z. Lv, A. Khanzada, M. Huang, J. Cai, Q. Zhou, Z. Huo and D. Jiang. 2022. Effects of cold and salicylic acid priming on free proline and sucrose accumulation in winter wheat under freezing stress. *Journal of Plant Growth Regulation*, 41, (6) 2171-2184.
- Xu, H., C. Huang, X. Jiang, J. Zhu, X. Gao and C.Yu. 2022. Impact of cold stress on leaf structure, photosynthesis, and metabolites in *Camellia weiningensis* and *C. oleifera* seedlings. *Horticulturae*, *8*, (6) 494.
- Zand-Silakhoor, A., H. Madani, H.H. Sharifabad, M. Mahmoudi and G. Nourmohammadi. 2022. Influence of different irrigation regimes and planting times on the quality and quantity of calyx, seed oil content and water use efficiency of roselle (*Hibiscus sabdariffa* L.). *Grasas y Aceites, 73*, (3) e472-e472.
- Zhu, Z. H., A. Sami, Q. Xu, L.L.Wu, W.Y.Zheng, Z.P.
  Chen and K.J. Zhou. 2021. Effects of seed priming treatments on the germination and development of two rapeseed (*Brassica napus* L.) varieties under the co-influence of low temperature and drought. *Plos one*, *16*, (9) e0257236.